SEMESTER II

SLOT	COURSE NO.	COURSES	L-T-P	HOURS	CREDIT	
А	MAT 102	VECTOR CALCULUS, DIFFERENTIAL EQUATIONS AND TRANSFORMS	3-1-0	4	4	
B 1/2	PHT 100	ENGINEERING PHYSICS A	NGINEERING PHYSICS A 3-1-0			
	CYT 100	ENGINEERING CHEMISTRY	3-1-0	4	4	
C 1/2	EST 100	ENGINEERING MECHANICS	2-1-0	3	3	
	EST 110	ENGINEERING GRAPHICS	2-0-2	4	3	
D 1/2	EST 120	BASICS OF CIVIL & MECHANICAL ENGINEERING	4-0-0	4	4	
	EST 130	BASICS OF ELECTRICAL & ELECTRONICS ENGINEERING	4-0-0	4	4	
Е	HUT 102	PROFESSIONAL COMMUNICATION	2-0-2	4		
F	EST 102	PROGRAMMING IN C	2-1-2	5	4	
S 1/2	PHL 120	ENGINEERING PHYSICS LAB	0-0-2	2	1	
	CYL 120	ENGINEERING CHEMISTRY LAB	0-0-2	2	1	
T 1/2	ESL 120	CIVIL & MECHANICAL WORKSHOP	0-0-2	2	1	
•	ESL 130	ELECTRICAL & ELECTRONICS WORKSHOP	0-0-2	2	1	
	1	TOTAL		28/29	21	

NOTE:

1. Engineering Physics A and Engineering Chemistry shall be offered in both semesters. Institutions can advise students belonging to about 50% of the number of branches in the Institution to opt for Engineering Physics A in SI and Engineering Chemistry in S2 & vice versa. Students opting for Engineering Physics A in a semester should attend Physics Lab in the same semester and students opting for Engineering Chemistry in one semester should attend Engineering Chemistry Lab in the same semester.

2014

2. Engineering Mechanics and Engineering Graphics shall be offered in both semesters. Institutions can advise students belonging to about 50% of the number of branches

MAT	VECTOR	CALCULUS,	CATEGORY	L	T	Р	CREDIT	Year	of
102	DIFFERENTIAL	EQUATIONS AND						Introduction	
	TRANSFORMS		BSC	3	1	0	4	2019	

Preamble: This course introduces the concepts and applications of differentiation and integration of vector valued functions, differential equations, Laplace and Fourier Transforms. The objective of this course is to familiarize the prospective engineers with some advanced concepts and methods in Mathematics which include the Calculus of vector valued functions, ordinary differential equations and basic transforms such as Laplace and Fourier Transforms which are invaluable for any engineer's mathematical tool box. The topics treated in this course have applications in all branches of engineering.

Prerequisite: Calculus of single and multi variable functions.

Course Outcomes: After the completion of the course the student will be able to

CO 1	Compute the derivatives and line integrals of vector functions and learn their applications
CO 2	Evaluate surface and volume integrals and learn their inter-relations and applications.
CO 3	Solve homogeneous and non-homogeneous linear differential equation with constant
	coefficients
CO 4	Compute Laplace transform and apply them to solve ODEs arising in engineering
CO 5	Determine the Fourier transforms of functions and apply them to solve problems arising in
	engineering

Mapping of course outcomes with program outcomes

	DO 1	РО	PO 3	DO 4	DO E	DO 6	DO 7	DO	DO 0	DO 10	DO 11	DO 13
	PO 1	PU	PU 3	PO 4	PO 5	PO 6	PO 7	PO	PO 9	PO 10	PO 11	PO 12
		2						8				
CO 1	3	3	3	3	2	1			1	2		2
CO 2	3	3	3	3	2	1			1	2		2
CO 3	3	3	3	3	2	1			1	2		2
CO 4	3	3	3	3	2	1			1	2		2
CO 5	3	3	3	3	2	1	1		1	2		2

Assessment Pattern

Bloom's Category	Continuous	<mark>Ass</mark> ess <mark>ment Test</mark> s	End Semester	Examination
	Test 1	Test 2	(Marks)	
	(Marks	(Marks)		
Remember	10	10	20	
Understand	20	20	40	
Apply	20	20	40	
Analyse				
Evaluate				

Create			
--------	--	--	--

Mark distribution

Total Marks	CIE (Marks)	ESE (Marks)	ESE Duration
150	50	100	3 hours

Continuous Internal Evaluation Pattern:

Attendance : 10 marks
Continuous Assessment Test (2 numbers) : 25 marks
Assignment/Quiz/Course project : 15 marks

Assignments: Assignment should include specific problems highlighting the applications of the methods introduced in this course in science and engineering.

End Semester Examination Pattern: There will be two parts; Part A and Part B. Part A contain 10 questions with 2 questions from each module, having 3 marks for each question. Students should answer all questions. Part B contains 2 questions from each module of which student should answer any one. Each question can have maximum 2 sub-divisions and carry 14 marks.

Course Level Assessment Questions

Course Outcome 1 (CO1): Compute the derivatives and line integrals of vector functions and learn their applications

- 1. How would you calculate the speed, velocity and acceleration at any instant of a particle moving in space whose position vector at time t is r(t)?
- 2. Find the work done by the force field $F = (e^x y^3)\mathbf{i} + (\cos y + x^3)$ on a particle that travels once around the unit circle centred at origin having radius 1.
- 3. When do you say that a vector field is conservative? What are the implications if a vector field is conservative?

Course Outcome 2 (CO2): Evaluate surface and volume integrals and learn their inter-relations and applications

- 1. Write any one application each of line integral, double integral and surface integral.
- 2. Use the divergence theorem to find the outward flux of the vector field F(x, y, z) = zk across the

$$x^2 + y^2 + z^2 = a^2$$

3. State Greens theorem. Use Green's theorem to express the area of a plane region bounded by a curve as a line integral.

Course Outcome 3 (CO3): Solve homogeneous and non-homogeneous linear differential equation with constant coefficients

- 1. If $y_1(x)$ and $y_2(x)$ are solutions of y'' + py' + qy = 0, where p, q are constants, show that $y_1(x) + y_2(x)$ is also a solution.
- 2. Solve the differential equation $y'' + y = 0.001x^2$ using method of undetermined coefficient.
- 3. Solve the differential equation of $y''' 3y'' + 3y' y = e^x x 1$.

Course Outcome 4 (CO4): Compute Laplace transform and apply them to solve ODEs arising in engineering

- 1. What is the inverse Laplace Transformof (s) = $\frac{3s-137}{s^2+2s+4}$?
- 2. Find Laplace Transform of Unit step function.
- 3. Solve the differential equation of $y'' + 9y = \delta\left(t \frac{\pi}{2}\right)$? Given y(0) = 2, y'(0) = 0

Course Outcome 5(CO5): Determine the Fourier transforms of functions and apply them to solve problems arising in engineering

- 1. Find the Fourier integral representation of function defined by $f(x) = e^{-x}$ for x > 0 and f(x) = 0 for x < 0.
- 2. What are the conditions for the existence of Fourier Transform of a function f(x)?
- 3. Find the Fourier transform of f(x) = 1 for |x| < 1 and f(x) = 0 otherwise.

Model Question paper

QP CODE:	PAGES:3
Reg No:	
Name :	

APJ ABDUL KALAM TECHNOLOGICAL UNIVERSITY FIRST SEMESTER B.TECH DEGREE EXAMINATION,
MONTH & YEAR

Course Code: MAT 102

Max. Marks: 100 Duration: 3 Hours

VECTOR CALCULUS, DIFFERENTIAL EQUATIONS AND TRANSFORMS

(2019-Scheme)

(Common to all branches)

PART A

(Answer all questions. Each question carries 3 marks)

- 1. Is the vector \mathbf{r} where $\mathbf{r} = x\mathbf{i} + y\mathbf{j} + z\mathbf{k}$ conservative. Justify your answer.
- 2. State Greens theorem including all the required hypotheses
- 3. What is the outward flux of F(x, y, z) = xi + yj + zk across any unit cube.
- 4. What is the relationship between Green's theorem and Stokes theorem?
- 5. Solve y'' + 4y' + 2.5y = 0
- 6. Does the function $y = C_1 \cos x + C_2 \sin x$ form a solution of y'' + y = 0?. Is it the general solution? Justify your answer.
- 7. Find the Laplace transform of $e^{-t} \sinh 4t$
- 8. Find the Laplace inverse transform of $\frac{1}{s(s^2+\omega^2)}$.
- 9. Given the Fourier transform $\frac{1}{\sqrt{2}}e^{-\frac{\omega^2}{4}}$ of $f(x)=e^{-x^2}$, find the Fourier transform of xe^{-x^2}
- 10. State the convolution theorem for Fourier transform

PART B

(Answer one full question from each module. Each full question carries 14 marks)

MODULE 1

- 11a) Prove that the force field $\mathbf{F} = e^{y}\mathbf{i} + xe^{y}\mathbf{j}$ is conservative in the entire xy-plane
 - b) Use Greens theorem to find the area enclosed by the ellipse $\frac{x^2}{a^2} + \frac{y^2}{b^2} = 1$
- 12 a) Find the divergence of the vector field $\mathbf{F} = \frac{c}{(x^2+y^2+z^2)^{3/2}}(x\mathbf{i}+y\mathbf{j}+z\mathbf{k})$
 - b) Find the work done by the force field F(x, y, z) = xyi + yzj + xzk along C where

C is the curve
$$\mathbf{r}(t) = t\mathbf{i} + t^2\mathbf{j} + t^3\mathbf{k}$$

MODULE II

13 a) Use divergence theorem to find the outward flux of the vector field

$$F = 2xi + 3yj + z^3k$$
 acrossthe unit cube bounded by or $x = 0$, $y = 0, z = 0, x = 1, y = 1, z = 1$

- b) Find the circulation of $\mathbf{F} = (x-z)\mathbf{i} + (y-x)\mathbf{j} + (z-xy)\mathbf{k}$ using Stokes theorem around the triangle with vertices A(1,0,0), B(0,2,0) and C(0,0,1)
- 14 a) Use divergence theorem to find the volume of the cylindrical solid bounded by $x^2+4x+y^2=7$, z=-1, z=4, given the vector field ${\bf F}=xi+yj+zk$ across surfaceof the cylinder
 - **b)** Use Stokes theorem to evaluate $\int_{C} \mathbf{F} \cdot d\mathbf{r}$ where $\mathbf{F} = x^{2}\mathbf{i} + 3x\mathbf{j} y^{3}\mathbf{k}$ where Cis

the circle $x^2+y^2=1$ in the xy- plane with counterclockwise orientation looking down the positive z-axis

MODULE III

15 a) Solve
$$y'' + 4y' + 4y = x^2 + e^{-x} \cos x$$

b) Solve
$$y''' - 3y'' + 3y' - y = e^x - x - 1$$

16 a) Solve
$$y''' + 3y'' + 3y' + y = 30e^{-x}$$
 given $y(0) = 3, y'(0) = -3$, $y''(0) = -47$

b) Using method of variation of parameters, solve $y'' + y = \sec x$

MODULE IV

- 17 a) Find the inverse Laplace transform of $F(s) = \frac{2(e^{-s} e^{-3s})}{s^2 4}$
- b) Solve the differential equation $y''+16y=4\delta(t-3\pi);\ y(0)=2,y'(0)=0$ using Laplace transform
- 18 a) Solve y'' + 3y' + 2y = f(t) where f(t) = 1 for 0 < t < 1 and f(t) = 1 for t > 1 using Laplace transform
 - b) Apply convolution theorem to find the Laplace inverse transform of $\frac{1}{s^2(s^2+\omega^2)}$

MODULE V

19 a) Find the Fourier cosine integral representation for $f(x) = e^{-kx}$ for x > 0 and

k>0 and hence evaluate $\int_0^\infty \frac{\cos wx}{k^2+w^2}$ the function

- b) Does the Fourier sine transform $f(x) = x^{-1} \sin x$ for $0 < x < \infty$ exist? Justify your answer
- 20 a) Find the Fourier transform of f(x) = |x| for |x| < 1 and f(x) = 0 otherwise
 - b) Find the Fourier cosine transform of $f(x) = e^{-ax}$ for a > 0

Syllabus

Module 1 (Calculus of vector functions)

(Text 1: Relevant topics from sections 12.1, 12.2, 12.6, 13.6, 15.1, 15.2, 15.3)

Vector valued function of single variable, derivative of vector function and geometrical interpretation, motion along a curve-velocity, speed and acceleration. Concept of scalar and vector fields, Gradient and its properties, directional derivative, divergence and curl, Line integrals of vector fields, work as line integral, Conservative vector fields, independence of path and potential function(results without proof).

Module 2 (Vector integral theorems)

(Text 1: Relevant topics from sections 15.4, 15.5, 15.6, 15.7, 15.8)

Green's theorem (for simply connected domains, without proof) and applications to evaluating line integrals and finding areas. Surface integrals over surfaces of the form z = g(x, y), y = g(x, z) or x = g(y, z), Flux integrals over surfaces of the form z = g(x, y), y = g(x, z) or x = g(y, z), divergence theorem (without proof) and its applications to finding flux integrals, Stokes' theorem (without proof) and its applications to finding line integrals of vector fields and work done.

Module-3 (Ordinary differential equations)

(Text 2: Relevant topics from sections 2.1, 2.2, 2.5, 2.6, 2.7, 2.10, 3.1, 3.2, 3.3)

Homogenous linear differential equation of second order, superposition principle, general solution, homogenous linear ODEs with constant coefficients-general solution. Solution of Euler-Cauchy equations (second order only). Existence and uniqueness (without proof). Non homogenous linear ODEs-general solution, solution by the method of undetermined coefficients (for the right hand side of the form x^n , e^{kx} , sinax, cosax, $e^{kx}sinaxe^{kx}cosax$ and their linear combinations), methods of variation of parameters. Solution of higher order equations-homogeneous and non-homogeneous with constant coefficient using method of undetermined coefficient.

Module- 4 (Laplace transforms)

(Text 2: Relevant topics from sections 6.1,6.2,6.3,6.4,6.5)

Laplace Transform and its inverse ,Existence theorem (without proof) , linearity,Laplace transform of basic functions, first shifting theorem, Laplace transform of derivatives and integrals, solution of differential equations using Laplace transform, Unit step function, Second shifting theorems. Dirac delta function and its Laplace transform, Solution of ordinary differential equation involving unit step function and Dirac delta functions. Convolution theorem(without proof)and its application to finding inverse Laplace transform of products of functions.

Module-5 (Fourier Tranforms)

(Text 2: Relevant topics from sections 11.7,11.8, 11.9)

Fourier integral representation, Fourier sine and cosine integrals. Fourier sine and cosine transforms, inverse sine and cosine transform. Fourier transform and inverse Fourier transform, basic properties. The Fourier transform of derivatives. Convolution theorem (without proof)

Text Books

- 1. H. Anton, I. Biven S.Davis, "Calculus", Wiley, 10th edition, 2015.
- 2. Erwin Kreyszig, "Advanced Engineering Mathematics", Wiley, 10th edition, 2015.


Reference Books

- 1. J. Stewart, Essential Calculus, Cengage, 2nd edition, 2017
- 2. G.B. Thomas and R.L. Finney, Calculus and Analytic geometry, 9 th Edition, Pearson, Reprint, 2002.
- 3. Peter O Neil, Advanced Engineering Mathematics, 7th Edition, Thomson, 2007.
- 4. Louis C Barret, C Ray Wylie, "Advanced Engineering Mathematics", Tata McGraw Hill, 6th edition, 2003.
- 5. VeerarajanT."Engineering Mathematics for first year", Tata McGraw Hill, 2008.
- 6. B.S. Grewal, Higher Engineering Mathematics, Khanna Publishers, 36th edition, 2010.
- 7. Srimanta Pal, Subodh C. Bhunia, "Engineering Mathematics", Oxford University Press, 2015.
- 8. Ronald N. Bracewell, "The Fourier Transform and its Applications", McGraw Hill International Editions, 2000.

Course Contents and Lecture Schedule

No	Topic	No. of Lectures
1	Calculus of vector functions (9 hours)	<u> </u>
1.1	Vector valued function of a scalar variable - derivative of vector valued function of scalar variable t-geometrical meaning	2
1.2	Motion along a curve-speed, velocity, acceleration	1
1.3	Gradient and its properties, directional derivative, divergent and curl	3
1.4	Line integrals with respect to arc length, line integrals of vector fields. Work done as line integral	2
1.5	Conservative vector field, independence of path, potential function	1

2	Vector integral theorems(9 hours)	
2.1	Green's theorem and it's applications	2
2.2	Surface integrals , flux integral and their evaluation	3
2.3	Divergence theorem and applications	2
2.4	Stokes theorem and applications	2
3	Ordinary Differential Equations (9 hours)	71
3.1	Homogenous linear equation of second order, Superposition principle, general solution	1
3.2	Homogenous linear ODEs of second order with constant coefficients	2
3.3	Second order Euler-Cauchy equation	1
3.4	Non homogenous linear differential equations of second order with constant coefficient-solution by undetermined coefficients, variation of parameters.	3
3.5	Higher order equations with constant coefficients	2
4	Laplace Transform (10 hours)	
4.1	Laplace Transform , inverse Transform, Linearity, First shifting theorem, transform of basic functions	2
4.2	Transform of derivatives and integrals	1
4.3	Solution of Differential equations, Initial value problems by Laplace transform method.	2
4.4	Unit step function Second shifting theorem	2
4.5	Dirac Delta function and solution of ODE involving Dirac delta function	2
4.6	Convolution and related problems.	1
5	Fourier Transform (8 hours)	
5.1	Fourier integral representation	1
5.2	Fourier Cosine and Sine integrals and transforms	2
5.3	Complex Fourier integral representation, Fourier transform and its inverse transforms, basic properties	3
5.4	Fourier transform of derivatives, Convolution theorem	2



PHT	ENGINEERING PHYSICS A	CATEGORY	L	T	Р	CREDIT	YEAR OF
100	(FOR CIRCUIT BRANCHES)						INTRODUCTION
		BSC	3	1	0	4	2019

Preamble: The aim of the Engineering Physics Program is to offer students a solid background in the fundamentals of Physics and to impart that knowledge in engineering disciplines. The program is designed to develop scientific attitudes and enable the students to correlate the concepts of Physics with the core programmes

Prerequisite: Higher secondary level Physics, Mathematical course on vector calculus, differential equations and linear algebra

Course Outcomes: After the completion of the course the student will be able to

CO 1	Compute the quantitative aspects of waves and oscillations in engineering systems.
CO 2	Apply the interaction of light with matter through interference, diffraction and identify these phenomena in different natural optical processes and optical instruments.
CO 3	Analyze the behaviour of matter in the atomic and subatomic level through the principles of quantum mechanics to perceive the microscopic processes in electronic devices.
CO 4	Classify the properties of magnetic materials and apply vector calculus to static magnetic fields and use Maxwell's equations to diverse engineering problems
CO 5	Analyze the principles behind various superconducting applications, explain the working of solid state lighting devices and fibre optic communication system

Mapping of course outcomes with program outcomes

	PO 1	PO 2	PO 3	PO 4	PO 5	PO 6	PO 7	PO 8	PO 9	PO 10	PO 11	PO 12
CO 1	3	2						1	2			1
CO 2	3	2						1	2			1
CO 3	3	2				-		1	2			1
CO 4	3	1				200		1	2			1
CO 5	3	1						1	2			1

Assessment Pattern

	Continuous Asse	essment Tests			
Bloom's Category	Test 1 (Marks)	Test 2 (Marks)	End Semester Examination (Marks)		
Remember	15	15	30		
Understand	25	25	50		
Apply	10	10	20		

Analyse		
Evaluate		
Create		

Mark distribution

Total Marks	CIE marks	marks marks	ESE Duration
150	50	100	3 hours

Continuous Internal Evaluation Pattern:

Attendance : 10 marks
Continuous Assessment Test (2 numbers) : 25 marks
Assignment/Quiz/Course project : 15 marks

End Semester Examination Pattern: There will be two parts; Part A and Part B. Part A contain 10 questions with 2 questions from each module, having 3 marks for each question. Students should answer all questions. Part B contains 2 questions from each module of which student should answer any one. Each question can have maximum 2 sub-divisions and carry 14 marks.

Course Level Assessment Questions

Course Outcome 1 (CO1):

- 1. Explain the effect of damping force on oscillators.
- 2. Distinguish between transverse and longitudinal waves.
- 3. (a) Derive an expression for the fundamental frequency of transverse vibration in a stretched string.
 - (b) Calculate the fundamental frequency of a string of length 2 m weighing 6 g kept stretched by a load of 600 kg.

Course Outcome 2 (CO2):

- 1. Explain colours in thin films.
- 2. Distinguish between Fresnel and Fraunhofer diffraction.
- 3. (a) Explain the formation of Newton's rings and obtain the expression for radii of bright and dark rings in reflected system. Also explain how it is used to determine the wavelength of a monochromatic source of light.
 - (b) A liquid of refractive index μ is introduced between the lens and glass plate.

What happens to the fringe system? Justify your answer.

Course Outcome 3 (CO3):

- 1. Give the physical significance of wave function?
- 2. What are excitons?
- 3. (a) Solve Schrodinger equation for a particle in a one dimensional box and obtain its energy eigen values and normalised wave functions.
 - (b) Calculate the first three energy values of an electron in a one dimensional box of width 1 A⁰ in electron volt.

Course Outcome 4 (CO4):

- 1. Compare displacement current and conduction current.
- 2. Mention any four properties of ferro magnetic materials.
- 3. (a) Starting from Maxwell's equations, derive the free space electromagnetic wave equation and show that velocity of electromagnetic wave is $1/(\mu_0 \epsilon_0)^{\frac{1}{2}}$
 - (b) An electromagnetic wave is described by E = 100 exp $8\pi i [10^{-14} t (10^{-6} z / 3)] V/m$. Find the direction of propagation of the wave, speed of the wave and magnetic flux density in the wave.

Course Outcome 5 (CO5):

- 1. Explain the working of a solar cell.
- 2. Distinguish between Type I and Type II super conductors.
- 3. (a) Define numerical aperture and derive an expression for it.
 - (b) Explain the working of intensity modulated fibre optic sensor.

Model Question paper

QP CODE:	PAGES:3
Reg No:	
Name :	
APJ ABDUL KALAM TECHNOLOGICAL UNIVERSITY FIRST SEMEST MONTH & YEAR Course Code: PHT 100 Course Name: Engineering Physi	JCAL
Max. Marks: 100	Duration: 3 Hours
PART A	
Answer all Questions. Each question car	ries 3 Marks
Compare electrical and mechanical oscillators	
2. Distinguish between longitudinal and transverse waves	
3. Write a short note on antireflection coating.	
4. Diffraction of light is not as evident in daily experience as that o	of sound waves. Give reason.
5. State and explain Heisenberg's Uncertainty principle. With the	help of it explain natural
line broadening.	
6. Explain surface to volume ratio of nanomaterials.	
7. State Faraday's laws of electromagnetic induction.	
8. Compare displacement current and conduction current	
9. List four important applications of superconductors.	
10. Give the working principle of LED.	(10x3=30)

PART B

Answer any one full question from each module. Each question carries 14 Marks

Module 1

- 11. (a) Derive the differential equation of damped harmonic oscillator and deduce its solution. Discuss the cases of over damped, critically damped and under damped cases. (10)
 - (b) The frequency of a tuning fork is 500 Hz and its Q factor is 7×10^4 . Find the relaxation time. Also calculate the time after which its energy becomes 1/10 of its initial undamped value.(4)
- 12. (a) Derive an expression for the velocity of propagation of a transverse wave in a stretched string. Deduce laws of transverse vibrations. (10)
- (b) The equation of transverse vibration of a stretched string is given by y =0.00327 sin (72.1x-2.72t)m, in which the numerical constants are in S.I units. Evaluate (i) Amplitude (ii) Wavelength (iii) Frequency and (iv)Velocity of the wave.

Module 2

- 13.(a)Explain the formation of Newton's rings and show that the radius of dark ring is proportional to the square root of natural numbers. How can we use Newton's rings experiment to determine the refractive index of a liquid. (10)
 - (b) Two pieces of plane glass are placed together with a piece of paper between two at one end. Find the angle of the wedge in seconds if the film is viewed with a monochromatic light of wavelength 4800\AA . Given $\beta = 0.0555$ cm.
- 14. (a) Explain the diffraction due to a plane transmission grating. Obtain the grating equation. (10)
 - (b) A grating has 6000 lines per cm. Find the angular separation of the two yellow lines of mercury of wavelengths 577 nm and 579 nm in the second order. (4)

Module 3

- 15.(a) Derive time dependent and independent Schrodinger equations.
 - (b) An electron is confined to one dimensional potential box of length 2Å. Calculate the energies corresponding to the first and second quantum states in eV. (4)

(10)

- 16.(a) Classify nanomaterials based on dimensionality of quantum confinement and explain the following nanostructures. (i) nano sheets (ii) nano wires (iii) quantum dots. (10)
 - (b) Find the de Broglie wavelength of electron whose kinetic energy is 15 eV. (4)

Module 4

17.(a) State Poynting's Theorem. Calculate the value of Poynting vector at the surface of the sun if the power radiated by the sun is 3.8×10^{26} W and its radius is 7×10^{8} m. (5)

(b) Distinguish between paramagnetic, diamagnetic and ferromagnetic materials.
(9)
18.(a) Starting from Maxwell's Equations, derive electromagnetic wave equations in free space.
(10)
(b) If the magnitude of **H** in a plane wave is 1 A/m, find the magnitude of **E** in free space.
(4)

Module 5

- 19.(a) Show that superconductors are perfect diamagnets. Distinguish between Type I and
 - Type II superconductors with suitable examples.

(10)

(b) Write a short note on high temperature superconductors.

(4)

- 20.(a) Define numerical aperture of an optic fibre and derive an expression for the NA of a step index fibre with a neat diagram. (10)
 - (b) Calculate the numerical aperture and acceptance angle of a fibre with a core refractive index of 1.54 and a cladding refractive index of 1.50 when the fibre is inside water of refractive index 1.33. (4) (14x5=70)



Syllabus

ENGINEERING PHYSICS A (FOR CIRCUIT BRANCHES)

Module 1

Oscillations and Waves

Harmonic oscillations, Damped harmonic motion-Derivation of differential equation and its solution, Over damped, Critically damped and Under damped Cases, Quality factor-Expression, Forced oscillations-Differential Equation-Derivation of expressions for amplitude and phase of forced oscillations, Amplitude Resonance-Expression for Resonant frequency, Quality factor and Sharpness of Resonance, Electrical analogy of mechanical oscillators

Wave motion- Derivation of one dimensional wave equation and its solution, Three dimensional wave equation and its solution (no derivation), Distinction between transverse and longitudinal waves, Transverse vibration in a stretched string, Statement of laws of vibration

Module 2

Wave Optics

Interference of light-Principle of superposition of waves, Theory of thin films - Cosine law (Reflected system), Derivation of the conditions of constructive and destructive Interference, Interference due to wedge shaped films -Determination of thickness and test for optical planeness, Newton's rings - Measurement of wavelength and refractive index, Antireflection coatings

Diffraction of light, Fresnel and Fraunhofer classes of diffraction, Diffraction grating-Grating equation, Rayleigh criterion for limit of resolution, Resolving and Dispersive power of a grating with expression (no derivation)

Module 3

Quantum Mechanics & Nanotechnology

Introduction for the need of Quantum mechanics, Wave nature of Particles, Uncertainty principle, Applications-Absence of electrons inside a nucleus and Natural line broadening mechanism, Formulation of time dependent and independent Schrodinger wave equations-Physical meaning of wave function, Particle in a one dimensional box- Derivation for normalised wave function and energy eigen values, Quantum Mechanical Tunnelling (Qualitative)

Introduction to nanoscience and technology, Increase in surface to volume ratio for nanomaterials, Quantum confinement in one dimension, two dimension and three dimension-Nano sheets, Nano wires and Quantum dots, Properties of nanomaterials-mechanical, electrical and optical, Applications of nanotechnology (qualitative ideas)

Module 4

Magnetism & Electro Magnetic Theory

Magnetic field and Magnetic flux density, Gauss's law for Magnetic flux density, Ampere's Circuital law, Faraday's law in terms of EMF produced by changing magnetic flux, Magnetic permeability and susceptibility, Classification of magnetic materials-para, dia and ferromagnetic materials

Fundamentals of vector calculus, concept of divergence, gradient and curl along with physical significance, Line, Surface and Volume integrals, Gauss divergence theorem & Stokes' theorem, Equation of continuity, Derivation of Maxwell's equations in vacuum, Comparison of displacement current with conduction current. Electromagnetic waves, Velocity of Electromagnetic waves in free space, Flow of energy and Poynting's vector (no derivation)

Module 5

Superconductivity & Photonics

Superconducting phenomena, Meissner effect and perfect diamagnetism, Types of superconductors-Type I and Type II, BCS Theory (Qualitative), High temperature superconductors-Applications of super conductivity

Introduction to photonics-Photonic devices-Light Emitting Diode, Photo detectors -Junction and PIN photodiodes, Solar cells-I-V Characteristics, Optic fibre-Principle of propagation of light, Types of fibres-Step index and Graded index fibres, Numerical aperture —Derivation, Fibre optic communication system (block diagram), Industrial, Medical and Technological applications of optical fibre, Fibre optic sensors-Intensity Modulated and Phase modulated sensors.

Text Books

- M.N.Avadhanulu, P.G.Kshirsagar, TVS Arun Murthy "A Text book of Engineering Physics", S.Chand &Co., Revised Edition 2019
- 2. H.K.Malik, A.K. Singh, "Engineering Physics" McGraw Hill Education, Second Edition 2017

Reference Books

- 1. Arthur Beiser, "Concepts of Modern Physics ", Tata McGraw Hill Publications, 6th Edition 2003
- 2. D.K. Bhattacharya, Poonam Tandon, "Engineering Physics", Oxford University Press, 2015
- 3. Md.N.Khan & S.Panigrahi "Principles of Engineering Physics 1&2", Cambridge University Press, 2016
- 4. Aruldhas G., "Engineering Physics", PHI Pvt. Ltd., 2015
- 5. Ajoy Ghatak, "Optics", Mc Graw Hill Education, Sixth Edition, 2017
- 6. T. Pradeep, "Nano:The Essentials", McGraw Hill India Ltd, 2007
- 7. Halliday, Resnick, Walker, "Fundamentals of Physics", John Wiley & Sons.Inc, 2001
- 8. David J Griffiths, "Introduction to Electrodynamics", Addison-Wesley publishing, 3rd Edition,
- **9.** Premlet B., "Advanced Engineering Physics", Phasor Books,10th edition,2017
- **10.** I. Dominic and. A. Nahari, "A Text Book of Engineering physics", Owl Books Publishers, Revised edition, 2016

Course Contents and Lecture Schedule

No	Topic	No. of Lectures
1	Oscillations and Waves (9 hours)	
1.1	Harmonic oscillations, Damped harmonic motion-Derivation of differential equation and its solution, Over damped, Critically damped and Under damped Cases, Quality factor-Expression	2 hrs
1.2	Forced oscillations-Differential Equation-Derivation of expressions for amplitude and phase of forced oscillations, Amplitude Resonance-Expression for Resonant frequency, Quality factor and Sharpness of Resonance, Electrical analogy of mechanical oscillators	3hrs
1.3	Wave motion- Derivation of one dimensional wave equation and its solution, Three dimensional wave equation and its solution (no derivation)	2 hrs
2	Distinction between transverse and longitudinal waves. Transverse vibration in a stretched string, Statement of laws of vibration Wave Optics (9 hours)	2 hrs
2.1	Interference of light-Principle of superposition of waves, Theory of thin films - Cosine law (Reflected system), Derivation of the conditions of constructive and destructive Interference	2 hrs
2.2	Interference due to wedge shaped films -Determination of thickness and test for optical planeness, Newton's rings - Measurement of wavelength and refractive index, Antireflection coatings	4 hr
2.3	Diffraction of light, Fresnel and Fraunhofer classes of diffraction, Diffraction grating-Grating equation	2 hrs
2.4	Rayleigh criterion for limit of resolution, Resolving and Dispersive power of a grating with expression (no derivation)	1 hr
3	Quantum Mechanics & Nanotechnology (9hours)	
3.1	Introduction for the need of Quantum mechanics, Wave nature of Particles, Uncertainty principle, Applications-Absence of electrons inside a nucleus and Natural line broadening mechanism	2 hrs
3.2	Formulation of time dependent and independent Schrodinger wave equations-Physical Meaning of wave function, Particle in a one dimensional box- Derivation for normalised wave function and energy eigen values, Quantum Mechanical Tunnelling (Qualitative)	4 hrs
3.3	Introduction to nanoscience and technology, Increase in surface to volume ratio for nanomaterials, Quantum confinement in one dimension, two dimension and three dimension-Nano sheets, Nano wires and Quantum dots	2 hrs
3.4	Properties of nanomaterials-mechanical, electrical and optical Applications of nanotechnology (qualitative ideas)	1 hr
4	Magnetism & Electro Magnetic Theory (9 hours)	
4.1	Magnetic field and Magnetic flux density, Gauss's law for Magnetic flux	2 hrs

	density, Ampere's Circuital law, Faraday's law in terms of EMF						
	produced by changing magnetic flux						
4.2	Explanation for Magnetic permeability and susceptibility Classification 1 hr						
	of magnetic materials- para, dia and ferromagnetic materials						
4.3	Fundamentals of vector calculus, concept of divergence, gradient and		2 hrs				
	curl along with physical significance, Line, Surface and Volume integrals,						
	Gauss divergence theorem & Stokes' theorem						
4.4	Equation of continuity, Derivation of Maxwell's equations in vacuum,		4 hrs				
	Comparison of displacement current with conduction current.	m					
	Electromagnetic waves, Velocity of Electromagnetic waves in free						
	space, Flow of energy and Poynting's vector (no derivation)						
5	Superconductivity & Photonics (9hours)						
5.1	Super conducting Phenomena, Meissner effect and perfect		2 hrs				
	diamagnetism, Types of superconductors-Type I and Type II						
5.2	BCS Theory (Qualitative), High temperature superconductors,		2 hrs				
	Applications of super conductivity						
5.3	Introduction to photonics-Photonic devices-Light Emitting Diode, Photo		2 hrs				
	detectors -Junction and PIN photodiodes, Solar cells-I-V Characteristics						
5.4	Optic fibre-Principle of propagation of light, Types of fibres-Step index		3 hrs				
	and Graded index fibres, Numerical aperture –Derivation, Fibre optic						
	communication system (block diagram), Industrial, Medical and						
	Technological applications of optical fibre, Fibre optic sensors-Intensity						
	Modulated and Phase modulated sensors						

EST	ENGINEERING	CATEGORY	L	T	P	CREDIT	Year of Introduction
110	GRAPHICS	ESC	2	0	2	3	2019

Preamble: To enable the student to effectively perform technical communication through graphical representation as per global standards.

Prerequisite: NIL

Course Outcomes: After the completion of the course the student will be able to

CO 1	Draw the projection of points and lines located in different quadrants					
CO 2	Prepare multiview orthographic projections of objects by visualizing them in different					
	positions					
CO 3	Draw sectional views and develop surfaces of a given object					
CO 4	Prepare pictorial drawings using the principles of isometric and perspective projections to					
	visualize objects in three dimensions.					
CO 5	Convert 3D views to orthographic views					
CO 6	Obtain multiview projections and solid models of objects using CAD tools					

Mapping of course outcomes with program outcomes

	PO	PO	РО	РО	РО	PO	РО	РО	PO	РО	РО	РО
	1	2	3	4	5	6	7	8	9	10	11	12
CO 1	3											
CO 2	3								1/			
CO 3	3	1						-				
CO 4	3									1		
CO 5	3									2		
CO 6	3				3	Corne				3		

Assessment Pattern

	Continuous Ass	sessment Tests			
Bloom's Category	Test 1 (15 Marks)	Test 2 (15 Marks)	End Semester Examination (100 Marks)		
Remember					
Understand	5		20		
Apply	10	10	80		
Analyse					
Evaluate					
Create					

Mark distribution

Total Marks	CIE (Marks)	ESE (Marks)	ESE Duration
150	50	100	3 hours

Continuous Internal Evaluation Pattern:

Attendance : 10 marks

CIA for section A carries 25 marks (15 marks for 1 test and Class work 10 marks)

CIA for section B carries 15 marks (10 marks for 1 test and Class work 5 marks)

End Semester Examination Pattern:

ESE will be of 3 hour duration on A4 size answer booklet and will be for 100 marks. The question paper shall contain two questions from each module of Section A only. Student has to answer any one question from each module. Each question carries 20 marks.

Course Level Assessment Questions

(Questions may be framed based on the outline given under each course outcome)

Course Outcome 1 (CO1):

- 1. Locate points in different quadrants as per given conditions.
- 2. Problems on lines inclined to both planes.
- 3. Find True length, Inclinations and Traces of lines.

Course Outcome 2 (CO2)

- 1. Draw orthographic views of solids and combination solids
- 2. Draw views of solids inclined to any one reference plane.
- 3. Draw views of solids inclined to both reference planes.

Course Outcome 3 (CO3):

- 1. Draw views of solids sectioned by a cutting plane
- 2. Find location and inclination of cutting plane given true shape of the section
- 3. Draw development of lateral surface of solids and also its sectioned views

Course Outcome 4 (CO4):

- 1. Draw Isometric views/projections of soilds
- 2. Draw Isometric views/projections of combination of soilds
- 3. Draw Perspective views of Soilds

Course Outcome 5 (CO5):

1. Draw Orthographic views of solids from given three dimensional view

Course Outcome 6 (CO6):

- 1. Draw the given figure including dimensions using 2D software
- 2. Create 3D model using modelling software from the given orthographic views or 3D figure or from real 3D objects

7.	Model Que	estion paper		
QP CODE:			H. COM	PAGES:3
Reg No:		LUG		
Name :	4 NIV	RAIT	Y	
APJ ABDUL KALAM	TECHNOLOGICAL UNIVERSITY		B.TECH DEGREE E)	(AMINATION,
	MONTH	I & YEAR		
	Course Co	de: EST 110		
	ENGINEERIN	IG GRAPHICS		
Max.Marks:100			Durat	ion: 3 Hours
	PAI	RT A		
	Answer all Questions. Eac	h question carries	3 Marks	

Instructions: Retain necessary Construction lines

Show necessary dimensions

Answer any ONE question from each module

Each question carries 20 marks

MODULE I

- 1. The end point A of a line is 20mm above HP and 10mm in front of VP. The other end of the line is 50mm above HP and 15mm behind VP. The distance between the end projectors is 70mm. Draw the projections of the line. Find the true length and true inclinations of the line with the principal planes. Also locate the traces of the line.
- 2. One end of a line is 20mm from both the principal planes of projection. The other end of the line is 50mm above HP and 40mm in front of VP. The true length of the line is 70mm. Draw the projections of the line. Find its apparent inclinations, elevation length and plan length. Also locate its traces.

MODULE II

3. A pentagonal pyramid of base side 25mm and height 40mm, is resting on the ground on one of its triangular faces. The base edge of that face is inclined 30° to VP. Draw the projections of the solid.

4. A hexagonal prism has side 25mm and height 50mm has a corner of its base on the ground and the long edge containing that corner inclined at 30° to HP and 45° to VP. Draw the projections of the solid.

MODULE III

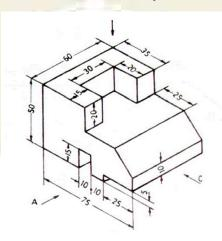
- 5. A triangular prism of base side 40mm and height 70mm is resting with its base on the ground and having an edge of the base perpendicular to VP. Section the solid such that the true shape of the section is a trapezium of parallel sides 30mm and 10mm. Draw the projections showing the true shape. Find the inclination of the cutting plane with the ground plane.
- 6. Draw the development of a pentagonal pyramid of base side 30mm and height 50mm. A string is wound from a corner of the base round the pyramid and back to the same point through the shortest distance. Show the position of the string in the elevation and plan.

MODULE IV

- 7. The frustum of a cone has base diameter 50mm and top diameter 40mm has a height of 60mm. It is paced centrally on top of a rectangular slab of size 80x60mm and of thickness 20mm. Draw the isometric view of the combination.
- 8. A hexagonal prism has base side 35mm and height 60mm. A sphere of diameter 40mm is placed centrally on top of it. Draw the isometric projection of the combination.

MODULE V

- 9. Draw the perspective view of a pentagonal prism, 20mm side and 45mm long lying on one of its rectangular faces on the ground and having its axis perpendicular to picture plane. One of its pentagonal faces touches the picture plane and the station point is 50mm in front of PP, 25mm above the ground plane and lies in a central plane, which is 70mm to the left of the center of the prism.
- 10. Draw three orthographic views with dimensions of the object shown in figure below.



(20X5=100)

Time: 3 hours EST110 ENGINEERING GRAPHICS

SCHEME OF VALUATION

1. Locating the points and drawing the projections of the line – 4 marks

Finding true length by any one method – 6 marks

Finding true inclination with VP - 2 marks

Finding true inclination with HP - 2 marks

Locating horizontal trace – 2 marks

Locating vertical trace – 2 marks

Dimensioning and neatness - 2 marks

Total = 20 marks

Max. Marks: 100

2. Locating the points and drawing true length of the line – 4 marks

Finding projections by any method – 6 marks

Finding length of elevation and plan - 2 marks

Finding apparent inclinations – 2 marks

Locating horizontal trace – 2 marks

Locating vertical trace - 2 marks

Dimensioning and neatness – 2 marks

Total = 20 marks

3. Drawing initial position plan and elevation – 4 marks

First inclination views – 4 marks

Second inclination views -8 marks

Marking invisible edges - 2 marks

Dimensioning and neatness – 2 marks

Total = 20 marks

(Any one method or combination of methods for solving can be used.

If initial position is wrong then maximum 50% marks may be allotted for the answer)

4. Drawing initial position plan and elevation – 4 marks

First inclination views – 4 marks

Second inclination views -8 marks

Marking invisible edges – 2 marks

Dimensioning and neatness – 2 marks

Total = 20 marks

(Any one method or combination of methods for solving can be used

If initial position is wrong then maximum 50% marks may be allotted for the answer)

5. Drawing initial position plan and elevation – 4 marks

Locating section plane as per given condition – 5 marks

Drawing true shape -5 marks

Finding inclination of cutting plane – 2 marks

Dimensioning and neatness – 2 marks

Total = 20 marks

6. Drawing initial position plan and elevation – 4 marks

Development of the pyramid – 6 marks

Locating string in development -2 marks Locating string in elevation – 3 marks Locating string in plan – 3 marks Dimensioning and neatness – 2 marks

Total = 20 marks

Drawing initial positions – 4 marks
 Isometric View of Slab -6 marks
 Isometric View of Frustum – 10 marks
 Dimensioning and neatness – 2 marks

Total = 20 marks

(Initial position is optional, hence redistribute if needed. Reduce 4 marks if Isometric scale is taken)

Drawing initial positions – 4 marks
 Isometric scale – 4 marks
 Isometric projection of prism -5 marks
 Isometric projection of sphere – 5 marks
 Dimensioning and neatness – 2 marks

Total = 20 marks

(Initial position is optional, hence redistribute if needed.

Drawing the planes and locating the station point – 4 marks
 Locating elevation points – 2 marks
 Locating plan points – 2 marks
 Drawing the perspective view – 10 marks
 Dimensioning and neatness – 2 marks

Total = 20 marks

10. Drawing the elevation – 8marks
Drawing the plan – 4 marks
Drawing the side view – 4 marks
Marking invisible edges – 2 marks
Dimensioning and neatness – 2 marks

Total = 20 marks

SYLLABUS

General Instructions:

- First angle projection to be followed
- Section A practice problems to be performed on A4 size sheets
- Section B classes to be conducted on CAD lab

SECTION A

Module 1

Introduction: Relevance of technical drawing in engineering field. Types of lines, Dimensioning, BIS code of practice for technical drawing.

Orthographic projection of Points and Lines: Projection of points in different quadrants, Projection of straight lines inclined to one plane and inclined to both planes. Trace of line. Inclination of lines with reference planes True length of line inclined to both the reference planes.

Module 2

Orthographic projection of Solids: Projection of Simple solids such as Triangular, Rectangle, Square, Pentagonal and Hexagonal Prisms, Pyramids, Cone and Cylinder. Projection of solids in simple position including profile view. Projection of solids with axis inclined to one of the reference planes and with axis inclined to both reference planes.

Module 3

Sections of Solids: Sections of Prisms, Pyramids, Cone, Cylinder with axis in vertical position and cut by different section planes. True shape of the sections. Also locating the section plane when the true shape of the section is given.

Development of Surfaces: Development of surfaces of the above solids and solids cut by different section planes. Also finding the shortest distance between two points on the surface.

Module 4

Isometric Projection: Isometric View and Projections of Prisms, Pyramids, Cone, Cylinder, Frustum of Pyramid, Frustum of Cone, Sphere, Hemisphere and their combinations.

Module 5

Perspective Projection: Perspective projection of Prisms and Pyramids with axis perpendicular to the ground plane, axis perpendicular to picture plane.

Conversion of Pictorial Views: Conversion of pictorial views into orthographic views.

SECTION B

(To be conducted in CAD Lab)

Introduction to Computer Aided Drawing: Role of CAD in design and development of new products, Advantages of CAD. Creating two dimensional drawing with dimensions using suitable software. (Minimum 2 exercises mandatory)

Introduction to Solid Modelling: Creating 3D models of various components using suitable modelling software. (Minimum 2 exercises mandatory)

Text Books

- 1. Bhatt, N.D., Engineering Drawing, Charotar Publishing House Pvt. Ltd.
- 2. John, K.C. Engineering Graphics, Prentice Hall India Publishers.

Reference Books

- 1. Anilkumar, K.N., Engineering Graphics, Adhyuth narayan Publishers
- 2. Agrawal, B. And Agrawal, C.M., Engineering Darwing, Tata McGraw Hill Publishers.
- 3. Benjamin, J., Engineering Graphics, Pentex Publishers- 3rd Edition, 2017
- 4. Duff, J.M. and Ross, W.A., Engineering Design and Visualisation, Cengage Learning.
- 5. Kulkarni, D.M., Rastogi, A.P. and Sarkar, A.K., Engineering Graphics with AutoCAD, PHI.
- 6. Luzaddff, W.J. and Duff, J.M., Fundamentals of Engineering Drawing, PHI.
- 7. Varghese, P.I., Engineering Graphics, VIP Publishers
- 8. Venugopal, K., Engineering Drawing and Graphics, New Age International Publishers.

Course Contents and Lecture Schedule

No	SECTION A	No. of Hours				
1	MODULE I					
1.1	Introduction to graphics, types of lines, Dimensioning	1				
1.2	Concept of principle planes of projection, different quadrants, locating points on different quadrants	2				
1.3	Projection of lines, inclined to one plane. Lines inclined to both planes, trapezoid method of solving problems on lines.	2				
1.4	Problems on lines using trapezoid method	2				
1.5	Line rotation method of solving, problems on line rotation method					
2	MODULE II					
2.1	Introduction of different solids, Simple position plan and elevation of solids	2				
2.2	Problems on views of solids inclined to one plane	2				
2.3	Problems on views of solids inclined to both planes	2				
2.4	Practice problems on solids inclined to both planes	2				

3	MODULE III	
3.1	Introduction to section planes. AIP and AVP. Principle of locating cutting points and finding true shape	2
3.2	Problems on sections of different solids	2
3.3	Problems when the true shape is given	2
3.4	Principle of development of solids, sectioned solids	2
4	MODULE IV	
4.1	Principle of Isometric View and Projection, Isometric Scale. Problems on simple solids	2
4.2	Isometric problems on Frustum of solids, Sphere and Hemisphere	2
4.3	Problems on combination of different solids	2
5	MODULE V	
5.1	Introduction to perspective projection, different planes, station point etc. Perspective problems on pyramids	2
5.2	Perspective problems on prisms	2
5.3	Practice on conversion of pictorial views into orthographic views	2
	SECTION B (To be conducted in CAD lab)	
1	Introduction to CAD and software. Familiarising features of 2D software. Practice on making 2D drawings	2
2	Practice session on 2D drafting	2
3	Introduction to so <mark>lid modelling</mark> and software	2
4	Practice session on 3D modelling	2

EST 130	BASICS OF ELECTRICAL AND ELECTRONICS ENGINEERING	CATEGORY	L	Т	P	CREDIT	YEAR OF INTRODUCTION
		ESC	4	0	0	4	2019

Preamble:

This course aims to (1) equip the students with an understanding of the fundamental principles of electrical engineering(2) provide an overview of evolution of electronics, and introduce the working principle and examples of fundamental electronic devices and circuits (3) provide an overview of evolution of communication systems, and introduce the basic concepts in radio communication.

Prerequisite: Physics and Mathematics (Pre-university level)

Course Outcomes: After the completion of the course the student will be able to

CO 1	Apply fundamental concepts and circuit laws to solve simple DC electric circuits							
CO 2	Develop and solve models of magnetic circuits							
CO 3	Apply the fundamental laws of electrical engineering to solve simple ac circuits in steady							
	state							
CO 4	Describe working of a voltage amplifier							
CO 5	Outline the principle of an electronic instrumentation system							
CO 6	Explain the principle of radio and cellular communication							

Mapping of course outcomes with program outcomes

	PO 1	PO 2	PO 3	PO 4	PO 5	PO 6	PO 7	PO 8	PO 9	РО	РО	РО
			-							10	11	12
CO 1	3	1	-	-	-	-	-	-	-/	-	-	2
CO 2	3	1	- 1	-	-	- 10	-	-		-	-	2
CO 3	3	1		-	-	-		-	-	-	-	2
CO 4	2	-	-	-	-	-	-	-	-	-	-	-
CO 5	2	-	-	-				-	-	-	-	2
CO 6	2	-	-	-	-	- 1	- 1	-	-	-	-	2

Assessment Pattern

	Basic	Electrical I	Engineering	Basic Electronics Engineering			
Bloom's Category	Assessment Tests Test 1 Test 2		Assessment Tests Examination Assessment Test 1 Test 2 (Marks) Test 1			End Semester Examination	
					Test 2	(Marks)	
	(Marks)	(Marks)	COLUMN TO SERVICE AND ADDRESS OF THE PERSON	(Marks)	(Marks)		
Remember	0	0	10	10	10	20	
Understand	12.5	12.5	20	15	15	30	
Apply	12.5	12.5	20				
Analyse							
Evaluate							
Create							

Mark distribution

Total Marks	CIE marks	ESE marks	ESE Duration
150	50	100	3 hours

Continuous Internal Evaluation Pattern:

Attendance : 10 marks
Continuous Assessment Test (2 numbers) : 25 marks
Assignment/Quiz/Course project : 15 marks

End Semester Examination Pattern: There will be two parts; Part I – Basic Electrical Engineering and Part II – Basic Electronics Engineering. Part I and PART II carries 50 marks each. For the end semester examination, part I contain 2 parts - Part A and Part B. Part A contain 5 questions carrying 4 marks each (not exceeding 2 questions from each module). Part B contains 2 questions from each module out of which one to be answered. Each question carries 10 mark and can have maximum 2 subdivisions. The pattern for end semester examination for part II is same as that of part I. However, student should answer both part I and part 2 in separate answer booklets.

Course Level Assessment Questions

Course Outcome 1 (CO1):

- 1. Solve problems based on current division rule.
- 2. Solve problems with Mesh/node analysis.
- 3. Solve problems on Wye-Delta Transformation.

Course Outcome 2 (CO2):

- 1. Problems on series magnetic circuits
- 2. Problems on parallel magnetic circuits
- 3. Problems on composite magnetic ciruits
- 4. Course Outcome 3 (CO3):
- 1. problems on self inductance, mutual inductance and coefficient of coupling
- 2. problems on rms and average values of periodic waveforms
- 3. problems on series ac circuits
- 4. Compare star and Delta connected 3 phase AC systems.

Course Outcome 4 (CO4): Describe working of a voltage amplifier

1. What is the need of voltage divider biasing in an RC coupled amplifier?

- 2. Define operating point in the context of a BJT amplifier.
- 3. Why is it required to have a voltage amplifier in a public address system?

Course Outcome 5 (CO5): Outline the principle of an electronic instrumentation system

- 1. Draw the block diagram of an electronic instrumentation system.
- 2. What is a transducer?
- 3. Explain the working principle of operation of digital multimeter.

Course Outcome 6 (CO6): Explain the principle of radio and cellular communication

- 1. What is the working principle of an antenna when used in a radio transmitter?
- 2. What is the need of two separate sections RF section and IF section in a super heterodyne receiver?
- 3. What is meant by a cell in a cellular communication?

Model Question Paper

QP CODE:	Pages: 3
Reg No.:	
Name:	

APJ ABDUL KALAM TECHNOLOGICAL UNIVERSITY FIRST SEMESTER B.TECH DEGREE EXAMINATION, MONTH & YEAR

Course Code: EST 130

Course Name: BASICS OF ELECTRICAL AND ELECTRONICS ENGINEERING

Max. Marks: 100 Duration: 3 hours

Answer both part I and part 2 in separate answer booklets

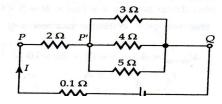
PART I

BASIC ELECTRICAL ENGINEERING

PART A

Answer all questions; each question carries 4 marks.

1. Calculate the current through the 4Ω resistor in the circuit shown, applying current division rule:



- 2. Calculate the RMS and average values of a purely sinusoidal current having peak value 15A.
- 3. An alternating voltage of (80+j60)V is applied to an RX circuit and the current flowing through the circuit is (-4+j10)A. Calculate the impedance of the circuit in rectangular and polar forms. Also determine if X is inductive or capacitive.
- 4. Derive the relation between line and phase values of voltage in a three phase star connected system.
- 5. Compare electric and magnetic circuits.

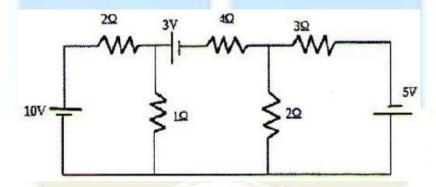
(5x4=20)

PART B

Answer one question from each module; each question carries 10 marks.

Module 1

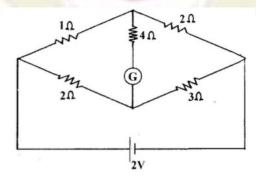
6. . Calculate the node voltages in the circuit shown, applying node analysis:



7. (a) State and explain Kirchhoff's laws.

(4 marks)

(b) Calculate the current through the galvanometer (G) in the circuit shown:



(6 marks)

Module 2

- 8. (a) State and explain Faraday's laws of electromagnetic induction with examples. (4 marks)
 - (b) Differentiate between statically and dynamically induced emf. A conductor of length 0.5m moves in a uniform magnetic field of flux density 1.1T at a velocity of 30m/s. Calculate the emf induced in the conductor if the direction of motion of the conductor is inclined at 60^0 to the direction of field. (6 marks)
- 9. (a) Derive the amplitude factor and form factor of a purely sinusoidal waveform. (5 marks)
 - (b) A current wave is made up of two components-a 5A dc component and a 50Hz ac component, which is a sinusoidal wave with a peak value of 5A. Sketch the resultant waveform and determine its RMS and average values. (5 marks)

Module 3

- 10. Draw the power triangle and define active, reactive and apparent powers in ac circuits. Two coils A and B are connected in series across a 240V, 50Hz supply. The resistance of A is 5Ω and the inductance of B is 0.015H. If the input from the supply is 3kW and 2kVAR, find the inductance of A and the resistance of B. Also calculate the voltage across each coil.
- 11. A balanced three phase load consists of three coils each having resistance of 4Ω and inductance 0.02H. It is connected to a 415V, 50Hz, 3-phase ac supply. Determine the phase voltage, phase current, power factor and active power when the loads are connected in (i) star (ii) delta.

(3x10=30)

PART II

BASIC ELECTRONICS ENGINEERING

PART A

Answer all questions; each question carries 4 marks.

- 1. Give the specifications of a resistor. The colour bands marked on a resistor are Blue, Grey, Yellow and Gold. What are the minimum and maximum resistance values expected from that resistance?
- 2. What is meant by avalanche breakdown?
- 3. Explain the working of a full-wave bridge rectifier.
- 4. Discuss the role of coupling and bypass capacitors in a single stage RC coupled amplifier.
- 5. Differentiate AM and FM communication systems.

(5x4=20)

PART B

Answer one question from each module; each question carries 10 marks.

Module 4

6.	a) Explain with diagram the principle of operation of an NPN transistor.	(5)
	b) Sketch and explain the typical input-output characteristics of a BJT when connect	ted ir
	common emitter configuration. OR	(5)
7.	a) Explain the formation of a potential barrier in a P-N junction diode.	(5)
	b) What do you understand by Avalanche breakdown? Draw and explain the V-I character	eristic
	of a P-N junction and Zener diode.	(5)
	Module 5	
8.	a) With a neat circuit diagram, explain the working of an RC coupled amplifier.	(6)
	b) Draw the frequency response characteristics of an RC coupled amplifier and state the re	easons
	for the reduction of gain at lower and higher frequencies.	(4)
	OR	
9.	a) With the help of block diagram, explain how an electronic instrumentation system.	(6)
	b) Explain the principle of an antenna.	(4)
	Module 6	
10.	a) With the help of a block diagram, explain the working of Super hetrodyne receiver.	(6)
	b) Explain the importance of antenna in a communication system.	(4)
	OR	
11.	a) With neat sketches explain a cellular communication system.	(5)
	b) Explain GSM communication with the help of a block diagram.	(5)
	(3x1	0=30)

SYLLABUS

MODULE 1: Elementary Concepts of Electric Circuits

Elementary concepts of DC electric circuits: Basic Terminology including voltage, current, power, resistance, emf; Resistances in series and parallel; Current and Voltage Division Rules; Capacitors & Inductors: V-I relations and energy stored. Ohms Law and Kirchhoff's laws-Problems; Star-delta conversion (resistive networks only-derivation not required)-problems.

Analysis of DC electric circuits: Mesh current method - Matrix representation - Solution of network equations. Node voltage methods-matrix representation-solution of network equations by matrix methods. Numerical problems.

MODULE 2: Elementary Concepts of Magnetic circuits, Electromagnetic Induction and AC fundamentals

Magnetic Circuits: Basic Terminology: MMF, field strength, flux density, reluctance - comparison between electric and magnetic circuits- Series and parallel magnetic circuits with composite materials, numerical problems.

Electromagnetic Induction: Faraday's laws, problems, Lenz's law- statically induced and dynamically induced emfs - Self-inductance and mutual inductance, coefficient of coupling

Alternating Current fundamentals: Generation of alternating voltages-Representation of sinusoidal waveforms: frequency, period, Average, RMS values and form factor of waveforms-Numerical Problems.

MODULE 3: AC Circuits

AC Circuits: Phasor representation of sinusoidal quantities. Trignometric, Rectangular, Polar and complex forms. Analysis of simple AC circuits: Purely resistive, inductive & capacitive circuits; Inductive and capacitive reactance, concept of impedance. Average Power Power factor. Analysis of RL, RC and RLC series circuits-active, reactive and apparent power. Simple numerical problems.

Three phase AC systems: Generation of three phase voltages; advantages of three phase systems, star and delta connections (balanced only), relation between line and phase voltages, line and phase currents- Numerical problems

MODULE 4

Introduction to Semiconductor devices: Evolution of electronics — Vacuum tubes to nano electronics. Resistors, Capacitors and Inductors (constructional features not required): types, specifications. Standard values, color coding. PN Junction diode: Principle of operation, V-I characteristics, principle of avalanche breakdown. Bipolar Junction Transistors: PNP and NPN structures, Principle of operation, relation between current gains in CE, CB and CC, input and output characteristics of common emitter configuration.

MODULE 5

Basic electronic circuits and instrumentation: Rectifiers and power supplies: Block diagram description of a dc power supply, Working of a full wave bridge rectifier, capacitor filter (no analysis), working of simple zener voltage regulator. Amplifiers: Block diagram of Public Address system, Circuit diagram and working of common emitter (RC coupled) amplifier with its frequency response, Concept of voltage divider biasing. Electronic Instrumentation: Block diagram of an electronic instrumentation system.

MODULE 6

Introduction to Communication Systems: Evolution of communication systems – Telegraphy to 5G. Radio communication: principle of AM & FM, frequency bands used for various communication systems, block diagram of super heterodyne receiver, Principle of antenna – radiation from accelerated charge. Mobile communication: basic principles of cellular communications, principle and block diagram of GSM.

Text Books

- 1. D P Kothari and I J Nagrath, "Basic Electrical Engineering", Tata McGraw Hill, 2010.
- 2. D C Kulshreshtha, "Basic Electrical Engineering", Tata McGraw Hill, 2010.
- 3. ChinmoySaha, Arindham Halder and Debarati Ganguly, Basic Electronics Principles and Applications, Cambridge University Press, 2018.
- 4. M.S.Sukhija and T.K.Nagsarkar, Basic Electrical and Electronics Engineering, Oxford University Press, 2012.
- 5. Wayne Tomasi and Neil Storey, A Textbook On Basic Communication and Information Engineering, Pearson, 2010.

Reference Books

- 1. Del Toro V, "Electrical Engineering Fundamentals", Pearson Education.
- 2. T. K. Nagsarkar, M. S. Sukhija, "Basic Electrical Engineering", Oxford Higher Education.
- 3. Hayt W H, Kemmerly J E, and Durbin S M, "Engineering Circuit Analysis", Tata McGraw-Hill
- 4. Hughes, "Electrical and Electronic Technology", Pearson Education.
- 5. V. N. Mittle and Arvind Mittal, "Basic Electrical Engineering," Second Edition, McGraw Hill.
- 6. Parker and Smith, "Problems in Electrical Engineering", CBS Publishers and Distributors.
- 7. S. B. Lal Seksena and Kaustuv Dasgupta, "Fundamentals of Electrical Engineering", Cambridge University Press.
- 8. Anant Agarwal, Jeffrey Lang, Foundations of Analog and Digital Electronic Circuits, Morgan Kaufmann Publishers, 2005.
- 9. Bernard Grob, Ba sic Electronics, McGraw Hill.
- 10. A. Bruce Carlson, Paul B. Crilly, Communication Systems: An Introduction to Signals and Noise in Electrical Communication, Tata McGraw Hill, 5th Edition.

COURSE CONTENTS AND LECTURE SCHEDULE

No	Topic	No. of Lectures
1	Elementary Concepts of Electric Circuits	
1.1	Elementary concepts of DC electric circuits:	
	Basic Terminology including voltage, current, power, resistance, emf; Resistances in series and parallel; Current and Voltage Division Rules; Capacitors & Inductors: V-I relations and energy stored.	1
	Ohms Law and Kirchhoff's laws-Problems;	2
	Star-delta conversion (resistive networks only-derivation not required)-problems.	1
1.2	Analysis of DC electric circuits: Mesh current method - Matrix representation - Solution of network equations.	1
	Node voltage methods-matrix representation-solution of network equations by matrix methods.	1
	Numerical problems.	2
	Numerical problems.	
2	Elementary Concepts of Magnetic circuits, Electromagnetic Infundamentals	duction and AC
2.1	Elementary Concepts of Magnetic circuits, Electromagnetic Inc	duction and AC
	Elementary Concepts of Magnetic circuits, Electromagnetic Infundamentals Magnetic Circuits: Basic Terminology: MMF, field strength, flux density,	
	Elementary Concepts of Magnetic circuits, Electromagnetic Infundamentals Magnetic Circuits: Basic Terminology: MMF, field strength, flux density, reluctance - comparison between electric and magnetic circuits- Series and parallel magnetic circuits with composite materials, numerical problems. Electromagnetic Induction: Faraday's laws, problems, Lenz's law-	1
2.1	Elementary Concepts of Magnetic circuits, Electromagnetic Infundamentals Magnetic Circuits: Basic Terminology: MMF, field strength, flux density, reluctance - comparison between electric and magnetic circuits- Series and parallel magnetic circuits with composite materials, numerical problems.	1 2
2.1	Elementary Concepts of Magnetic circuits, Electromagnetic Infundamentals Magnetic Circuits: Basic Terminology: MMF, field strength, flux density, reluctance - comparison between electric and magnetic circuits- Series and parallel magnetic circuits with composite materials, numerical problems. Electromagnetic Induction: Faraday's laws, problems, Lenz's law-statically induced and dynamically induced emfs -	1 2

3.1	AC Circuits: Phasor representation of sinusoidal quantities. Trigonometric, Rectangular, Polar and complex forms.	1
	Analysis of simple AC circuits: Purely resistive, inductive & capacitive circuits; Inductive and capacitive reactance, concept of impedance. Average Power, Power factor.	2
	Analysis of RL, RC and RLC series circuits-active, reactive and apparent power.	1
	Simple numerical problems.	2
3.2	Three phase AC systems: Generation of three phase voltages; advantages of three phase systems, star and delta connections (balanced only), relation between line and phase voltages, line and phase currents- Numerical problems.	2
4	Introduction to Semiconductor devices	
4.1	Evolution of electronics – Vacuum tubes to nano electronics (In evolutional perspective only)	1
4.2	Resistors, Capacitors and Inductors: types, specifications. Standard values, color coding (No constructional features)	2
4.3	PN Junction diode: Principle of operation, V-I characteristics, principle of avalanche breakdown	2
4.4	Bipolar Junction Transistors: PNP and NPN structures, Principle of operation, relation between current gains in CE, CB and CC, input and output characteristics of common emitter configuration	3
5	Basic electronic circuits and instrumentation	
5.1	Rectifiers and power supplies: Block diagram description of a dc power supply, Working of a full wave bridge rectifier, capacitor filter (no analysis), working of simple zener voltage regulator	3
5.2	Amplifiers: Block diagram of Public Address system, Circuit diagram and working of common emitter (RC coupled) amplifier with its frequency response, Concept of voltage divider biasing	4
5.3	Electronic Instrumentation: Block diagram of an electronic instrumentation system	2
6	Introduction to Communication Systems	

6.2	Radio communication: principle of AM & FM, frequency bands used for	4
	various communication systems, block diagram of super heterodyne	
	receiver, Principle of antenna – radiation from accelerated charge	
6.3	Mobile communication: basic principles of cellular communications, principle and block diagram of GSM.	2

Suggested Simulation Assignments for Basic Electronics Engineering

- 1. Plot V-I characteristics of Si and Ge diodes on a simulator
- 2. Plot Input and Output characteristics of BJT on a simulator
- 3. Implementation of half wave and full wave rectifiers
- 4. Simulation of RC coupled amplifier with the design supplied
- 5. Generation of AM signal

Note: The simulations can be done on open tools such as QUCS, KiCad, GNURadio or similar software to augment the understanding.



EST	PROGRAMING IN C	CATEGORY	L	т	Р	CREDIT	YEAR OF INTRODUCTION
102		ESC	2	1	2	4	2019

Preamble: The syllabus is prepared with the view of preparing the Engineering Graduates capable of writing readable C programs to solve computational problems that they may have to solve in their professional life. The course content is decided to cover the essential programming fundamentals which can be taught within the given slots in the curriculum. This course has got 2 Hours per week for practicing programming in C. A list showing 24 mandatory programming problems are given at the end. The instructor is supposed to give homework/assignments to write the listed programs in the rough record as and when the required theory part is covered in the class. The students are expected to come prepared with the required program written in the rough record for the lab classes.

Prerequisite: NIL

Course Outcomes: After the completion of the course the student will be able to

CO 1	Analyze a computational problem and develop an algorithm/flowchart to find its solution
CO 2	Develop readable* C programs with branching and looping statements, which uses Arithmetic, Logical, Relational or Bitwise operators.
CO 3	Write readable C programs with arrays, structure or union for storing the data to be processed
CO 4	Divide a given computational problem into a number of modules and develop a readable multi-function C program by using recursion if required, to find the solution to the computational problem
CO 5	Write readable C programs which use pointers for array processing and parameter passing
CO 6	Develop readable C programs with files for reading input and storing output

readable* - readability of a program means the following:

- 1. Logic used is easy to follow
- 2. Standards to be followed for indentation and formatting
- 3. Meaningful names are given to variables
- 4. Concise comments are provided wherever needed

Mapping of course outcomes with program outcomes

	PO1	PO2	PO3	PO4	PO5	PO6	PO7	PO8	PO9	PO10	PO11	PO12
CO1	Ø	0	0	0		Ø				Ø	②	Ø
CO2	0	0	0	0	0					0		②
CO3	0	0	0	0	0	Ĭ,	١,	Ň		0	7	Ø
CO4	Ø	0	0	0	0	H	K	7		0	②	②
CO5	0	0			0		÷			0		②
CO6	0	Ø			Ø					0		Ø

Assessment Pattern

	Continuous A	ssessment Tests	End Semester Examination Marks	
Bloom's Category	Test 1 (Marks)	Test 2 (Marks)		
Remember	15	10	25	
Understand	10	15	25	
Apply	20	20	40	
Analyse	5	5	10	
Evaluate			1	
Create	30	4.0		

Total Marks	CIE	ESE	ESE Duration
	Marks	Marks	
150	50	100	3 hours

Continuous Internal Evaluation Pattern:

Attendance : 10 marks

Continuous Assessment Test 1 (for theory, for 2 hrs) : 20 marks

Continuous Assessment Test 2 (for lab, internal examination, for 2 hrs) : 20 marks

Internal Examination Pattern: There will be two parts; Part A and Part B. Part A contains 5 questions with 2 questions from each module (2.5 modules \times 2 = 5), having 3 marks for each question. Students should answer all questions. Part B also contains 5 questions with 2 questions from each module (2.5 modules \times 2 = 5), of which a student should answer any one. The questions should not have subdivisions and each one carries 7 marks.

End Semester Examination Pattern: There will be two parts; Part A and Part B. Part A contains 10 questions with 2 questions from each module, having 3 marks for each question. Students should answer all questions. Part B contains 2 questions from each module of which a student should answer any one. Each question can have maximum 2 sub-divisions and carry 14 marks.

Sample Course Level Assessment Questions

Course Outcome 1 (CO1): Write an algorithm to check whether largest of 3 natural numbers is prime or not. Also, draw a flowchart for solving the same problem.

Course Outcome 2 (CO2): Write an easy to read C program to process a set of n natural numbers and to find the largest even number and smallest odd number from the given set of numbers. The program should not use division and modulus operators.

Course Outcome 3(CO3):Write an easy to read C program to process the marks obtained by n students of a class and prepare their rank list based on the sum of the marks obtained. There are 3 subjects for which examinations are conducted and the third subject is an elective where a student is allowed to take any one of the two courses offered.

Course Outcome 4 (CO4): Write an easy to read C program to find the value of a mathematical function f which is defined as follows. f(n) = n! / (sum of factors of n), if n is not prime and f(n) = n! / (sum of digits of n), if n is prime.

Course Outcome 5 (CO5): Write an easy to read C program to sort a set of n integers and to find the number of unique numbers and the number of repeated numbers in the given set of numbers. Use a function which takes an integer array of n elements, sorts the array using the Bubble Sorting Technique and returns the number of unique numbers and the number of repeated numbers in the given array.

Course Outcome 6 (CO6): Write an easy to read C program to process a text file and to print the Palindrome words into an output file.

Model Question paper

PAGES:3

(10x3=30)

(4)

QP CODE:

Reg No	:
Name	:
АРЈ АВ	DUL KALAM TECHNOLOGICAL UNIVERSITY FIRST SEMESTER B.TECH DEGREE EXAMINATION, MONTH & YEAR
	Course Code: EST 102
	Course Name: Programming in C (Common to all programs)
Max.M	arks:100 Duration: 3 Hours
	PART A
	Answer all Questions. Each question carries 3 Marks
1.	Write short note on processor and memory in a computer.
2.	What are the differences between compiled and interpreted languages? Give example for
	each.
3.	Write a C program to read a Natural Number through keyboard and to display the reverse
	of the given number. For example, if "3214567" is given as input, the output to be shown is "7654123".
4.	Is it advisable to use <i>goto</i> statements in a C program? Justify your answer.
5.	Explain the different ways in which you can declare & initialize a single dimensional array.
6.	Write a C program to read a sentence through keyboard and to display the count of white
	spaces in the given sentence.
7.	What are the advantages of using functions in a program?
8.	With a simple example program, explain scope and life time of variables in C.
9.	Write a function in C which takes the address of a single dimensional array (containing a
	finite sequence of numbers) and the number of numbers stored in the array as arguments
	and stores the numbers in the same array in reverse order. Use pointers to access the
	elements of the array.

Part B

10. With an example, explain the different modes of opening a file.

Answer any one Question from each module. Each question carries 14 Marks

- 11. (a) Draw a flow chart to find the position of an element in a given sequence, using linear searching technique. With an example explain how the flowchart finds the position of a given element.(10)
 - (b) Write a pseudo code representing the flowchart for linear searching.

12	example.	th an (10)
	(b) Write an algorithm representing the flowchart for bubble sort.	(4)
13	 (a) Write a C program to read an English Alphabet through keyboard and display wh the given Alphabet is in upper case or lower case. (b) Explain how one can use the builtin function in C, scanfto read values of different types. Also explain using examples how one can use the builtin function in C, printffo formatting. 	(6) data
	OR	
14	. (a) With suitable examples, explain various operators in C. (b) Explain how characters are stored and processed in C.	(10) (4)
15	. (a) Write a function in C which takes a 2-Dimensional array storing a matrix of number the order of the matrix (number of rows and columns) as arguments and displays the	
	of the elements stored in each row.	(6)
	(b) Write a C program to check whether a given matrix is a diagonal matrix. OR	(8)
16	. (a) Without using any builtin string processing function like strlen, strcat etc., wi	rite a
	program to concatenate two strings. (b) Write a C program to perform bubble sort.	(8) (6)
17	. (a) Write a function namely <i>myFact</i> in C to find the factorial of a given number. Also, we another function in C namely <i>nCr</i> which accepts two positive integer parameters <i>n</i> and a returns the value of the mathematical function <i>C(n,r)</i> (n! / (r! x (n - r)!)). The function <i>n</i> expected to make use of the factorial function <i>myFact</i> . (b) What is recursion? Give an example.	r and
	OR	
18	(a) With a suitable example, explain the differences between a structure and a union	in C. (6)
	(b) Declare a structure namely <i>Student</i> to store the details (<i>roll number, name, mark_f</i> of a student. Then, write a program in C to find the average mark obtained by the student a class for the subject <i>Programming in C</i> (using the field <i>mark_for_C</i>). Use arrestructures to store the required data	dents
19	. (a) With a suitable example, explain the concept of pass by reference. (b) With a suitable example, explain how pointers can help in changing the content single dimensionally array passed as an argument to a function in	
	OR	(8)

20. (a) Differentiate between sequential files and random access files?

(4)

- (b) Using the prototypes explain the functionality provided by the following functions. (10) rewind()
 - i. fseek()
 - ii. ftell()
 - iii. fread()
 - iv. fwrite() (14X5=70)

SYLLABUS

Programming in C (Common to all disciplines)

Module 1

Basics of Computer Hardware and Software

Basics of Computer Architecture: processor, Memory, Input& Output devices

Application Software & System software: Compilers, interpreters, High level and low level languages Introduction to structured approach to programming, Flow chart Algorithms, Pseudo code (bubble sort, linear search - algorithms and pseudocode)

Module 2

Program Basics

Basic structure of C program: Character set, Tokens, Identifiers in C, Variables and Data Types, Constants, Console IO Operations, printf and scanf

Operators and Expressions: Expressions and Arithmetic Operators, Relational and Logical Operators, Conditional operator, size of operator, Assignment operators and Bitwise Operators. Operators Precedence

Control Flow Statements: If Statement, Switch Statement, Unconditional Branching using goto statement, While Loop, Do While Loop, For Loop, Break and Continue statements. (Simple programs covering control flow)

Module 3

Arrays and strings

Arrays Declaration and Initialization, 1-Dimensional Array, 2-Dimensional Array
String processing: In built String handling functions (strlen, strcpy, strcat and strcmp, puts, gets)
Linear search program, bubble sort program, simple programs covering arrays and strings

Module 4

Working with functions

Introduction to modular programming, writing functions, formal parameters, actual parameters Pass by Value, Recursion, Arrays as Function Parameters structure, union, Storage Classes, Scope and life time of variables, *simple programs using functions*

Module 5

Pointers and Files

Basics of Pointer: declaring pointers, accessing data though pointers, NULL pointer, array access using pointers, pass by reference effect

File Operations: open, close, read, write, append

Sequential access and random access to files: In built file handlingfunctions (rewind(), fseek(), ftell(), feof(), fread(), fwrite()), simple programs covering pointers and files.

Text Books

- 1. Schaum Series, Gottfried B.S., Tata McGraw Hill, Programming with C
- 2. E. Balagurusamy, Mcgraw Hill, Programming in ANSI C
- 3. Asok N Kamthane, Pearson, Programming in C
- 4. Anita Goel, Pearson, Computer Fundamentals

Reference Books

- 1. Anita Goel and Ajay Mittal, Pearson, Computer fundamentals and Programming in C
- 2. Brian W. Kernighan and Dennis M. Ritchie, Pearson, C Programming Language
- 3. Rajaraman V, PHI, Computer Basics and Programming in C
- 4. Yashavant P, Kanetkar, BPB Publications, Let us C

Course Contents and Lecture Schedule

	Module 1: Basics of Computer Hardware and Software	(7 hours)
1.1	Basics of Computer Architecture: Processor, Memory, Input& Output devices	2 hours
1.2	Application Software & System software: Compilers, interpreters, High level and low level languages	2 hours
1.3	Introduction to structured approach to programming, Flow chart	1 hours
1.4	Algorithms, Pseudo code (bubble sort, linear search - algorithms and pseudocode)	2 hours
Modul	e 2: Program Basics	(8 hours)
2.1	Basic structure of C program: Character set, Tokens, Identifiers in C, Variables and Data Types , Constants, Console IO Operations, printf and scanf	2 hours
2.2	Operators and Expressions: Expressions and Arithmetic Operators, Relational and Logical Operators, Conditional operator, sizeof operator, Assignment operators and Bitwise Operators. Operators Precedence	2 hours

2.3	Control Flow Statements: If Statement, Switch Statement, Unconditional Branching using goto statement, While Loop, Do While Loop, For Loop, Break and Continue statements. (Simple programs covering control flow)	4 hours
Modul	e 3: Arrays and strings:	(6 hours)
3.1	Arrays Declaration and Initialization, 1-Dimensional Array, 2-Dimensional Array	2 hours
3.2	String processing: In built String handling functions(<i>strlen, strcpy, strcat and strcmp, puts, gets</i>)	2 hours
3.3	Linear search program, bubble sort program, simple programs covering arrays and strings	3 hours
Modul	e 4: Working with functions	(7 hours)
4.1	Introduction to modular programming, writing functions, formal parameters, actual parameters	2 hours
4.2	Pass by Value, Recursion, Arrays as Function Parameters	2 hours
4.3	structure, union, Storage Classes, Scope and life time of variables, simple programs using functions	3 hours
Modul	e 5: Pointers and Files	(7 hours)
5.1	Basics of Pointer: declaring pointers, accessing data though pointers, NULL pointer, array access using pointers, pass by reference effect	3 hours
5.2	File Operations: open, close, read, write, append	1 hours
5.3	Sequential access and random access to files: In built file handlingfunctions (rewind() ,fseek(), ftell(), feof(), fread(), fwrite()), simple programs covering pointers and files.	2 hours

C PROGRAMMING LAB (Practical part of EST 102, Programming in C)

Assessment Method: The Academic Assessment for the Programming lab should be done internally by the College. The assessment shall be made on 50 marks and the mark is divided as follows: Practical Records/Outputs - 20 marks (internal by the College), Regular Lab Viva - 5 marks (internal by the College), Final Practical Exam – 25 marks (internal by the College).

The mark obtained out of 50 will be converted into equivalent proportion out of 20 for CIE computation.

LIST OF LAB EXPERIMENTS

- 1. Familiarization of Hardware Components of a Computer
- 2. Familiarization of Linux environment How to do Programming in C with Linux
- 3. Familiarization of console I/O and operators in C
 - i) Display "Hello World"
 - ii) Read two numbers, add them and display theirsum
 - iii) Read the radius of a circle, calculate its area and display it
- iv)Evaluate the arithmetic expression ((a -b / c * d + e) * (f +g)) and display its solution. Read the values of the variables from the user through console.
- **4**. Read 3 integer values and find the largest amoung them.
- **5**. Read a Natural Number and check whether the number is prime or not
- 6. Read a Natural Number and check whether the number is Armstrong or not
- 7. Read n integers, store them in an array and find their sum and average
- **8**. Read n integers, store them in an array and search for an element in the array using an algorithm for Linear Search
- **9**. Read n integers, store them in an array and sort the elements in the array using Bubble Sort algorithm
- 10. Read a string (word), store it in an array and check whether it is a palindrome word or not.
- **11.**Read two strings (each one ending with a \$ symbol), store them in arrays and concatenate them without using library functions.
- 12. Read a string (ending with a \$ symbol), store it in an array and count the number of vowels, consonants and spaces in it.
- **13.** Read two input each representing the distances between two points in the Euclidean space, store these in structure variables and add the two distance values.
- **14**. Using structure, read and print data of n employees (*Name*, *Employee Id and Salary*)
- **15.** Declare a union containing 5 string variables (*Name, House Name, City Name, State and Pin code*) each with a length of C_SIZE (user defined constant). Then, read and display the address of a person using a variable of the union.
- 16. Find the factorial of a given Natural Number n using recursive and non recursive functions
- 17. Read a string (word), store it in an array and obtain its reverse by using a user defined function.
- **18.** Write a menu driven program for performing matrix addition, multiplication and finding the transpose. Use functions to (i) read a matrix, (ii) find the sum of two matrices, (iii) find the product of two matrices, (i) find the transpose of a matrix and (v) display a matrix.
- **19.** Do the following using pointers
 - i) add two numbers
 - ii) swap two numbers using a user defined function
- 20. Input and Print the elements of an array using pointers
- **21.** Compute sum of the elements stored in an array using pointers and user defined function.
- 22. Create a file and perform the following
 - iii) Write data to the file
 - iv) Read the data in a given file & display the file content on console
 - v) append new data and display on console
- **23**. Open a text input file and count number of characters, words and lines in it; and store the results in an output file.

HUN	PROFESSIONAL COMMUNICATION	CATEGORY	L	T	Р	CREDIT
102		MNC	2	0	2	

Preamble: Clear, precise, and effective communication has become a *sine qua non* in today's information-driven world given its interdependencies and seamless connectivity. Any aspiring professional cannot but master the key elements of such communication. The objective of this course is to equip students with the necessary skills to listen, read, write, and speak so as to comprehend and successfully convey any idea, technical or otherwise, as well as give them the necessary polish to become persuasive communicators.

Prerequisite: None

Course Outcomes: After the completion of the course the student will be able to

CO 1	Develop vocabulary and language skills relevant to engineering as a profession							
CO 2	Analyze, interpret and effectively summarize a variety of textual content							
CO 3	Create effective technical presentations							
CO 4	Discuss a given technical/non-technical topic in a group setting and arrive at							
	generalizations/consensus							
CO 5	Identify drawbacks in listening patterns and apply listening techniques for specific needs							
CO 6	Create professional and technical documents that are clear and adhering to all the							
	necessary conventions							

Mapping of course outcomes with program outcomes

	PO 1	PO 2	PO 3	PO 4	PO 5	PO 6	PO 7	PO 8	PO 9	PO	PO	РО
										10	11	12
CO 1						7.70				3		2
CO 2										1		3
CO 3						1			1	3		
CO 4										3		1
CO 5		1							2	3		
CO 6	1					1			1	3		

Total Marks	CIE	ESE	ESE Duration
100	50	50	2 hours

Continuous Internal Evaluation

Total Marks: 50

Attendance : 10 marks
Regular assessment : 25 marks

Series test (one test only, should include verbal aptitude for placement and higher studies, this test

: 15 marks

will be conducted for 50 marks and reduced to 15)

Regular assessment

Project report presentation and Technical presentation through PPT : 7.5 marks
Listening Test : 5 marks
Group discussion/mock job interview : 7.5 marks
Resume submission : 5 marks

End Semester Examination Total Marks: 50, Time: 2 hrs.

Course Level Assessment Questions

Course Outcome 1 (CO1):

1. List down the ways in which gestures affect verbal communication.

2. Match the words and meanings

Ambiguous promotion

Bona fide referring to whole

Holistic not clear Exaltation genuine

3. Expand the following Compound Nouns - a. Water supply. b. Object recognition. c. Steam turbine

Course Outcome 2 (CO2)

1. Read the passage below and prepare notes:

Mathematics, rightly viewed, possesses not only truth, but supreme beauty—a beauty cold and austere, like that of sculpture, without appeal to any part of our weaker nature, without the gorgeous trappings of painting or music, yet sublimely pure, and capable of a stern perfection such as only the greatest art can show. The true spirit of delight, the exaltation, the sense of being more than man, which is the touchstone of the highest excellence, is to be found in mathematics as surely as in poetry. What is best in mathematics deserves not merely to be learnt as a task, but to be assimilated as a part of daily thought, and brought again and again before the mind with everrenewed encouragement. Real life is, to most men, a long second-best, a perpetual compromise between the ideal and the possible; but the world of pure reason knows no compromise, no practical limitations, no barrier to the creative activity embodying in splendid edifices the passionate aspiration after the perfect from which all great work springs. Remote from human passions, remote even from the pitiful facts of nature, the generations have gradually created an ordered cosmos, where pure thought can dwell as in its natural home, and where one, at least, of our nobler impulses can escape from the dreary exile of the actual world.

So little, however, have mathematicians aimed at beauty, that hardly anything in their work has had this conscious purpose. Much, owing to irrepressible instincts, which were better than avowed

beliefs, has been moulded by an unconscious taste; but much also has been spoilt by false notions of what was fitting. The characteristic excellence of mathematics is only to be found where the reasoning is rigidly logical: the rules of logic are to mathematics what those of structure are to architecture. In the most beautiful work, a chain of argument is presented in which every link is important on its own account, in which there is an air of ease and lucidity throughout, and the premises achieve more than would have been thought possible, by means which appear natural and inevitable. Literature embodies what is general in particular circumstances whose universal significance shines through their individual dress; but mathematics endeavours to present whatever is most general in its purity, without any irrelevant trappings.

How should the teaching of mathematics be conducted so as to communicate to the learner as much as possible of this high ideal? Here experience must, in a great measure, be our guide; but some maxims may result from our consideration of the ultimate purpose to be achieved.

- From "On the teaching of mathematics" Bertrand Russell
- **2.** Enumerate the advantages and disadvantages of speed reading. Discuss how it can impact comprehension.

Course Outcome 3(CO3):

- 1. What are the key elements of a successful presentation?
- 2. Elucidate the importance of non-verbal communication in making a presentation
- 3. List out the key components in a technical presentation.

Course Outcome 4 (CO4):

- 1. Discuss: 'In today's world, being a good listener is more important than being a good Speaker.'
- 2. Listen to a video/live group discussion on a particular topic, and prepare a brief summary of the proceedings.
- 3. List the do's and don'ts in a group discussion.

Course Outcome 5 (CO5):

- 1. Watch a movie clip and write the subtitles for the dialogue.
- 2. What do you mean by barriers to effective listening? List ways to overcome each of these.
- 3. What are the different types of interviews? How are listening skills particularly important in Skype/telephonic interviews?

Course Outcome 6 (CO6):

- **1.** Explain the basic structure of a technical report.
- 2. You have been offered an internship in a much sought-after aerospace company and are very excited about it. However, the dates clash with your series tests. Write a letter to the Manager University Relations of the company asking them if they can change the dates to coincide with your vacation.
- 3. You work in a well-reputed aerospace company as Manager University Relations. You are in charge of offering internships. A student has sent you a letter requesting you to change the dates allotted to him since he has series exams at that time. But there are no vacancies available during the period he has requested for. Compose an e-mail informing him of this and suggest that he try to arrange the matter with his college.

Syllabus

Module 1

Use of language in communication: Significance of technical communication Vocabulary Development: technical vocabulary, vocabulary used in formal letters/emails and reports, sequence words, misspelled words, compound words, finding suitable synonyms, paraphrasing, verbal analogies. Language Development: subject-verb agreement, personal passive voice, numerical adjectives, embedded sentences, clauses, conditionals, reported speech, active/passive voice.

Technology-based communication: Effective email messages, slide presentations, editing skills using software. Modern day research and study skills: search engines, repositories, forums such as Git Hub, Stack Exchange, OSS communities (MOOC, SWAYAM, NPTEL), and Quora; Plagiarism

Module 2

Reading, Comprehension, and Summarizing: Reading styles, speed, valuation, critical reading, reading and comprehending shorter and longer technical articles from journals, newspapers, identifying the various transitions in a text, SQ3R method, PQRST method, speed reading. Comprehension: techniques, understanding textbooks, marking and underlining, Note-taking: recognizing non-verbal cues.

Module 3

Oral Presentation: Voice modulation, tone, describing a process, Presentation Skills: Oral presentation and public speaking skills, business presentations, Preparation: organizing the material, self-Introduction, introducing the topic, answering questions, individual presentation practice, presenting visuals effectively.

Debate and Group Discussions: introduction to Group Discussion (GD), differences between GD and debate; participating GD, understanding GD, brainstorming the topic, questioning and clarifying, GD strategies, activities to improve GD skills

Module 4

Listening and Interview Skills Listening: Active and Passive listening, listening: for general content, to fill up information, intensive listening, for specific information, to answer, and to understand. Developing effective listening skills, barriers to effective listening, listening to longer technical talks, listening to classroom lectures, talks on engineering /technology, listening to documentaries and making notes, TED talks.

Interview Skills: types of interviews, successful interviews, interview etiquette, dress code, body language, telephone/online (skype) interviews, one-to-one interview & panel interview, FAQs related to job interviews

Module 5

Formal writing: Technical Writing: differences between technical and literary style. Letter Writing (formal, informal and semi formal), Job applications, Minute preparation, CV preparation (differences between Bio-Data, CV and Resume), and Reports. Elements of style, Common Errors in Writing: describing a process, use of sequence words, Statements of Purpose, Instructions, Checklists.

Analytical and issue-based Essays and Report Writing: basics of report writing; Referencing Style (IEEE Format), structure of a report; types of reports, references, bibliography.

Lab Activities

Written: Letter writing, CV writing, Attending a meeting and Minute Preparation, Vocabulary Building

Spoken: Phonetics, MMFS (Multimedia Feedback System), Mirroring, Elevator Pitch, telephone etiquette, qualities of a good presentation with emphasis on body language and use of visual aids.

Listening: Exercises based on audio materials like radio and podcasts. Listening to Song. practice and exercises.

Reading: Speed Reading, Reading with the help of Audio Visual Aids, Reading Comprehension Skills **Mock interview and Debate/Group Discussion**: concepts, types, Do's and don'ts- intensive practice

Reference Books

- 1. English for Engineers and Technologists (Combined edition, Vol. 1 and 2), Orient Blackswan 2010.
- 2. Meenakshi Raman and Sangeetha Sharma,"Technical Communication: Principles and Practice", 2nd Edition, Oxford University Press, 2011
- 3. Stephen E. Lucas, "The Art of Public Speaking", 10th Edition; McGraw Hill Education, 2012.
- 4. Ashraf Rizvi, "Effective Technical Communication", 2nd Edition, McGraw Hill Education, 2017.
- 5. William Strunk Jr. & E.B. White, "The Elements of Style", 4th Edition, Pearson, 1999.
- 6. David F. Beer and David McMurrey, Guide to writing as an Engineer, John Willey. New York, 2004.
- 7. Goodheart-Willcox, "Professional Communication", First Edition, 2017.
- 8. Training in Interpersonal Skills: Tips for Managing People at Work, Pearson Education, India, 6 edition, 2015.
- 9. The Ace of Soft Skills: Attitude, Communication and Etiquette for Success, Pearson Education; 1 edition, 2013.
- 10. Anand Ganguly, "Success in Interview", RPH, 5th Edition, 2016.
- 11. Raman Sharma, "Technical Communications", Oxford Publication, London, 2004.

PHL 120	ENGINEERING PHYSICS LAB	CATEGORY	L	Т	P	CREDIT	YEAR OF INTRODUCTION
		BSC	0	0	2	1	2019

Preamble: The aim of this course is to make the students gain practical knowledge to co-relate with the theoretical studies and to develop practical applications of engineering materials and use the principle in the right way to implement the modern technology.

Prerequisite: Higher secondary level Physics

Course Outcomes: After the completion of the course the student will be able to

CO 1	Develop analytical/experimental skills and impart prerequisite hands on experience for						
	engineering laboratories						
CO 2	Understand the need for precise measurement practices for data recording						
CO 3	Understand the principle, concept, working and applications of relevant technologies and						
	comparison of results with theoretical calculations						
CO 4	Analyze the techniques and skills associated with modern scientific tools such as lasers and						
	fiber optics						
CO 5	Develop basic communication skills through working in groups in performing the laboratory						
	experiments and by interpreting the results						

Mapping of course outcomes with program outcomes

	PO 1	PO 2	PO 3	PO 4	PO 5	PO 6	PO 7	PO 8	PO 9	PO 10	PO 11	PO 12
CO 1	3				3	POLICE		1	2			1
CO 2	3				3			1	2			1
CO 3	3				3			1	2			1
CO 4	3				3		4	1	2			1
CO 5	3				3	747.4		1	2			1

Total Marks	CIE Marks	ESE Marks	ESE Duration(Internal)
100	100	-	1 hour

Continuous Internal Evaluation Pattern:

Attendance : 20 marks
Class work/ Assessment / Viva-voce : 50 marks
End semester examination (Internally by college) : 30 marks

End Semester Examination Pattern: Written Objective Examination of one hour

SYLLABUS

LIST OF EXPERIMENTS

(Minimum 8 experiments should be completed)

- 1. CRO-Measurement of frequency and amplitude of wave forms
- 2. Measurement of strain using strain gauge and wheatstone bridge
- 3. LCR Circuit Forced and damped harmonic oscillations
- 4. Melde's string apparatus- Measurement of frequency in the transverse and longitudinal mode
- 5. Wave length measurement of a monochromatic source of light using Newton's Rings method.
- 6. Determination of diameter of a thin wire or thickness of a thin strip of paper using air wedge method.
- 7. To measure the wavelength using a millimeter scale as a grating.
- 8. Measurement of wavelength of a source of light using grating.
- 9. Determination of dispersive power and resolving power of a plane transmission grating
- 10. Determination of the particle size of lycopodium powder
- 11. Determination of the wavelength of He-Ne laser or any standard laser using diffraction grating
- 12. Calculate the numerical aperture and study the losses that occur in optical fiber cable.
- 13.I-V characteristics of solar cell.
- 14.LED Characteristics.
- 15. Ultrasonic Diffractometer- Wavelength and velocity measurement of ultrasonic waves in a liquid
- **16.** Deflection magnetometer-Moment of a magnet- Tan A position.

Reference books

- 1. S.L.Gupta and Dr.V.Kumar, "Practical physics with viva voice", Pragati PrakashanPublishers, Revised Edition, 2009
- 2. M.N.Avadhanulu, A.A.Dani and Pokely P.M, "Experiments in Engineering Physics", S.Chand&Co,2008
- 3. S. K. Gupta, "Engineering physics practicals", Krishna Prakashan Pvt. Ltd., 2014
- 4. P. R. Sasikumar "Practical Physics", PHI Ltd., 2011.

CYL	ENGINEERING CHEMISTRY LAB	CATEGORY	L	Т	Р	CREDIT
120		BSC	0	0	2	1

Preamble: To impart scientific approach and to familiarize with the experiments in chemistry relevant for research projects in higher semesters

Prerequisite: Experiments in chemistry introduced at the plus two levels in schools

Course outcomes: After the completion of the course the students will be able to

CO 1	Understand and practice different techniques of quantitative chemical analysis to
	generate experimental skills and apply these skills to various analyses
	The state of the s
CO 2	Develop skills relevant to synthesize organic polymers and acquire the practical skill to
	use TLC for the identification of drugs
CO 3	Develop the ability to understand and explain the use of modern spectroscopic
	techniques for analysing and interpreting the IR spectra and NMR spectra of some
	organic compounds
CO 4	Acquire the ability to understand, explain and use instrumental techniques for chemical
	analysis
CO 5	Learn to design and carry out scientific experiments as well as accurately record and
	analyze the results of such experiments
CO 6	Function as a member of a team, communicate effectively and engage in further
	learning. Also understand how chemistry addresses social, economical and
	environmental problems and why it is an integral part of curriculum

Mapping of course outcomes with program outcomes

	PO 1	PO 2	PO 3	PO 4	PO 5	PO 6	PO 7	PO 8	PO 9	РО	РО	РО
				- 0		7-	- 1	100		10	11	12
CO 1	3				2							3
CO 2	3				3							3
CO 3	3				3	-(11)	6 1					3
CO 4	3				3							3
CO 5	3				1							3
CO 6	3				1							3

Total Marks	CIE marks	ESE marks	ESE Duration(Internal)
100	100	-	1 hour

Continuous Internal Evaluation Pattern:

Attendance : 20 marks
Class work/ Assessment/Viva-voce : 50 marks
End semester examination (Internally by college) : 30 marks
End Semester Examination Pattern: Written Objective Examination of one hour

SYLLABUS

LIST OF EXPERIMENTS (MINIMUM 8 MANDATORY)

- 1. Estimation of total hardness of water-EDTA method
- 2. Potentiometric titration
- 3. Determination of cell constant and conductance of solutions.
- 4. Calibration of pH meter and determination of pH of a solution
- 5. Estimation of chloride in water
- 6. Identification of drugs using TLC
- 7. Determination of wavelength of absorption maximum and colorimetric estimation of Fe³⁺ in solution
- 8. Determination of molar absorptivity of a compound (KMnO₄ or any water soluble food colorant)
- 9. Synthesis of polymers (a) Urea-formaldehyde resin (b) Phenol-formaldehyde resin
- 10. Estimation of iron in iron ore
- 11. Estimation of copper in brass
- 12. Estimation of dissolved oxygen by Winkler's method
- 13. (a) Analysis of IR spectra (minimum 3 spectra) (b) Analysis of ¹H NMR spectra minimum 3 spectra)
- 14. Flame photometric estimation of Na⁺ to find out the salinity in sand
- 15. Determination of acid value of a vegetable oil
- 16. Determination of saponification of a vegetable oil

Reference Books

- 1. G. Svehla, B. Sivasankar, "Vogel's Qualitative Inorganic Analysis", Pearson, 2012.
- 2. R. K. Mohapatra, "Engineering Chemistry with Laboratory Experiments", PHI Learning, 2017.
- 3. Muhammed Arif, "Engineering Chemistry Lab Manual", Owl publishers, 2019.
- 4. Ahad J., "Engineering Chemistry Lab manual", Jai Publications, 2019.
- 5. Roy K Varghese, "Engineering Chemistry Laboratory Manual", Crownplus Publishers, 2019.
- 6. Soney C George, Rino Laly Jose, "Lab Manual of Engineering Chemistry", S. Chand & Company Pvt Ltd, New Delhi, 2019.

ESL 120	CIVIL & MECHANICAL WORKSHOP	CATEGORY	L	Т	Р	CREDIT	YEAR OF INTRODUCTION
	WORKSHOP		0	0	2	1	2019

Preamble: The course is designed to train the students to identify and manage the tools, materials and methods required to execute an engineering project. Students will be introduced to a team working environment where they develop the necessary skills for planning, preparing and executing an engineering project.

To enable the student to familiarize various tools, measuring devices, practices and different methods of manufacturing processes employed in industry for fabricating components.

Prerequisite: None

Course Outcomes: After the completion of the course the student will be able to:

Course Outcome	Course Outcome Description
CO 1	Name different devices and tools used for civil engineering measurements
CO 2	Explain the use of various tools and devices for various field measurements
CO 3	Demonstrate the steps involved in basic civil engineering activities like plot measurement, setting out operation, evaluating the natural profile of land, plumbing and undertaking simple construction work.
CO 4	Choose materials and methods required for basic civil engineering activities like field measurements, masonry work and plumbing.
CO 5	Compare different techniques and devices used in civil engineering measurements
CO 6	Identify Basic Mechanical workshop operations in accordance with the material and objects
CO 7	Apply appropriate Tools and Instruments with respect to the mechanical workshop trades
CO 8	Apply appropriate safety measures with respect to the mechanical workshop trades

Mapping of course outcomes with program outcomes:

	PO 1	PO 2	PO 3	PO 4	PO 5	PO 6	PO 7	PO 8	PO 9	PO 10	PO 11	PO 12
CO 1	1	-	-	-	1	1	-	-	2	2	-	-
CO 2	1	-	-	-	1	1	-	-	2	2	-	-
CO 3	1	-	-	-	1	1	-	2	2	2	1	-
CO 4	1	-	-	-	1	1	-	2	2	2	1	1
CO 5	1	-	-	-	1	1	-	-	2	2		1
CO 6	2											

CO 7	2						
CO 8	2						

Mark distribution

Total Marks	CIE	ESE	ESE Duration
100	70	30	1 hour

Assessment Procedure: Total marks allotted for the course is 100 marks. CIE shall be conducted for 70 marks and ESE for 30 marks. CIE should be done for the work done by the student and also viva voce based on the work done on each practical session. ESE shall be evaluated by written examination of one hour duration conducted internally by the institute.

Continuous Internal Evaluation Pattern:

Attendance : 20 marks
Class work/ Assessment / Viva-voce : 50 marks
End semester examination (Internally by college) : 30 marks

End Semester Examination Pattern: Written Objective Examination of one hour

SYLLABUS

PART 1

CIVIL WORKSHOP

- Exercise 1. Calculate the area of a built-up space and a small parcel of land- Use standard measuring tape and digital distance measuring devices
- Exercise 2. (a) Use screw gauge and vernier calliper to measure the diameter of a steel rod and thickness of a flat bar
 - (b) Transfer the level from one point to another using a water level
 - (c) Set out a one room building with a given plan and measuring tape
- Exercise 3. Find the level difference between any two points using dumpy level
- Exercise 4. (a) Construct a $1\frac{1}{2}$ thick brick wall of 50 cm height and 60 cm length using English bond. Use spirit level to assess the tilt of walls.
 - (b) Estimate the number of different types of building blocks to construct this wall.

- Exercise 5. (a) Introduce the students to plumbing tools, different types of pipes, type of connections, traps, valves ,fixtures and sanitary fittings.
 - (b) Install a small rainwater harvesting installation in the campus

Reference Books:

- 1. Khanna P.N, "Indian Practical Civil Engineering Handbook", Engineers Publishers.
- 2. Bhavikatti. S, "Surveying and Levelling (Volume 1)", I.K. International Publishing House
- 3. Arora S.P and Bindra S.P, "Building Construction", Dhanpat Rai Publications
- 4. S. C. Rangwala, "Engineering Materials," Charotar Publishing House.

PART II

MECHANICAL WORKSHOP

LIST OF EXERCISES

(Minimum EIGHT units mandatory and FIVE models from Units 2 to 8 mandatory)

UNIT 1:- General: Introduction to workshop practice, Safety precautions, Shop floor ethics, Basic First Aid knowledge.

Study of mechanical tools, components and their applications: (a) Tools: screw drivers, spanners, Allen keys, cutting pliers etc and accessories (b) bearings, seals, O-rings, circlips, keys etc.

UNIT 2:- Carpentry: Understanding of carpentry tools

Minimum any one model

1. T-Lap joint 2. Cross lap joint 3. Dovetail joint 4. Mortise joints

UNIT 3:- Foundry: Understanding of foundry tools

Minimum any one model

1.Bench Molding 2. Floor Molding 3. Core making 4. Pattern making

UNIT 4: - Sheet Metal: Understanding of sheet metal working tools

Minimum any one model

- Cylindrical shape
- 2. Conical shape
- 3. Prismatic shaped job from sheet metal

UNIT 5: - Fitting: Understanding of tools used for fitting

Minimum any one model

- 1. Square Joint
- 2. V- Joint
- 3. Male and female fitting

UNIT 6: - Plumbing: Understanding of plumbing tools, pipe joints

Any one exercise on joining of pipes making use of minimum three types of pipe joints

UNIT 7: - Smithy: Understanding of tools used for smithy.

Demonstrating the forge-ability of different materials (MS, Al, alloy steel and cast steels) in cold and hot states.

Observing the qualitative difference in the hardness of these materials

Minimum any one exercise on smithy

- 1. Square prism
- 2. Hexagonal headed bolt
- 3. Hexagonal prism
- 4. Octagonal prism

UNIT 8: -Welding: Understanding of welding equipments

Minimum any one welding practice

Making Joints using electric arc welding. bead formation in horizontal, vertical and over head positions

UNIT 9: - Assembly: Demonstration only

Dissembling and assembling of

- 1. Cylinder and piston assembly
- 2. Tail stock assembly
- 3. Bicycle
- 4. Pump or any other machine

UNIT 10: - Machines: Demonstration and applications of the following machines

Shaping and slotting machine; Milling machine; Grinding Machine; Lathe; Drilling Machine.

UNIT 11: - Modern manufacturing methods: Power tools, CNC machine tools, 3D printing, Glass cutting.

Course Contents and Lecture Schedule:

No	Торіс	No of Sessions
1	INTRODUCTION	
1.1	Workshop practice, shop floor precautions, ethics and First Aid knowledge. Studies of mechanical tools, components and their applications: (a) Tools: screw drivers, spanners, Allen keys, cutting pliers etc and accessories (b) bearings, seals, O-rings, circlips, keys etc	1
2	CARPENTRY	
2.1	Understanding of carpentry tools and making minimum one model	2

3	FOUNDRY	
3.1	Understanding of foundry tools and making minimum one model	2
4	SHEET METAL	
4.1	Understanding of sheet metal working tools and making minimum one model	2
5	FITTING	W
5.1	Understanding of fitting tools and making minimum one model	2
6	PLUMBING	171
6.1	Understanding of pipe joints and plumbing tools and making minimum one model	2
7	SMITHY	
7.1	Understanding of smithy tools and making minimum one model	2
8	WELDING	
8.1	Understanding of welding equipments and making minimum one model	2
9	ASSEMBLY	
9.1	Demonstration of assembly and dissembling of multiple parts components	1
10	MACHINES	7
10.1	Demonstration of various machines	1
11	MODERN MANUFACTURING METHODS	
11.1	Demonstrations of: power tools, CNC Machine tools, 3D printing, Glass cutting	1

ESL 130	ELECTRICAL & ELECTRONICS WORKSHOP	CATEGORY	L	Т	Р	CREDIT	YEAR OF INTRODUCTION
		ESC	0	0	2	1	2019

Preamble: Electrical Workshop is intended to impart skills to plan and carry out simple electrical wiring. It is essential for the practicing engineers to identify the basic practices and safety measures in electrical wiring.

Prerequisite: NIL

Course Outcomes: After the completion of the course the student will be able to

eries
ssary

Mapping of course outcomes with program outcomes

	PO 1	PO 2	PO 3	PO 4	PO 5	PO 6	PO 7	PO 8	PO 9	РО	РО	РО
									17	10	11	12
CO 1	_	-	-	-	-	3	-	١-	_	-	-	1
CO 2	2	1	-	-		-	-	-	-	1	-	-
CO 3	2	-	-	1		1	-	1	2	2	-	2
CO 4	3	-	-	-	-		-	-	-	-	-	2
CO 5	3	-	-	-	2		1	-	- 1	-	-	2
CO 6	3	-	-	-	2	(II)	1	-	-	-	-	1
CO 7	-	-	-	-		-		-	3	2	-	2

Total Marks	CIE	ESE	ESE Duration(Internal)
100	100	-	1 hour

Continuous Internal Evaluation Pattern:

Attendance : 20 marks
Class work/ Assessment/Viva-voce : 50 marks
End semester examination (Internally by college) : 30 marks

End Semester Examination Pattern: Written Objective Examination of one hour

Syllabus

PART 1

ELECTRICAL

List of Exercises / Experiments

- a) Demonstrate the precautionary steps adopted in case of Electrical shocks.
 b)Identify different types of cables, wires, switches, fuses, fuse carriers, MCB, ELCB and MCCB with ratings.
- 2. Wiring of simple light circuit for controlling light/ fan point (PVC conduit wiring)
- 3. Wiring of light/fan circuit using Two way switches . (Staircase wiring)
- **4.** Wiring of Fluorescent lamps and light sockets (6A) with a power circuit for controlling power device. (16A socket)
- **5.** Wiring of power distribution arrangement using single phase MCB distribution board with ELCB, main switch and Energy meter.
- a)Identify different types of batteries with their specifications.b)Demonstrate the Pipe and Plate Earthing Schemes using Charts/Site Visit.

PART II

ELECTRONICS

List of Exercises / Experiments (Minimum of 7 mandatory)

1. Familiarization/Identification of electronic components with specification (Functionality, type, size, colour coding, package, symbol, cost etc. [Active, Passive, Electrical, Electronic, Electro-mechanical, Wires, Cables, Connectors, Fuses, Switches, Relays, Crystals, Displays, Fasteners, Heat sink etc.)

- **2.** Drawing of electronic circuit diagrams using BIS/IEEE symbols and introduction to EDA tools (such as Dia or XCircuit), Interpret data sheets of discrete components and IC's, Estimation and costing.
- **3.** Familiarization/Application of testing instruments and commonly used tools. [Multimeter, Function generator, Power supply, DSO etc.] [Soldering iron, Desoldering pump, Pliers, Cutters, Wire strippers, Screw drivers, Tweezers, Crimping tool, Hot air soldering and desoldering station etc.]
- **4.** Testing of electronic components [Resistor, Capacitor, Diode, Transistor and JFET using multimeter.]
- **5.** Inter-connection methods and soldering practice. [Bread board, Wrapping, Crimping, Soldering types selection of materials and safety precautions, soldering practice in connectors and general purpose PCB, Crimping.]
- **6.** Printed circuit boards (PCB) [Types, Single sided, Double sided, PTH, Processing methods, Design and fabrication of a single sided PCB for a simple circuit with manual etching (Ferric chloride) and drilling.]
- 7. Assembling of electronic circuits using SMT (Surface Mount Technology) stations.
- **8.** Assembling of electronic circuit/system on general purpose PCB, test and show the functioning (**Any Two circuits**).
 - **1.** Fixed voltage power supply with transformer, rectifier diode, capacitor filter, zener/IC regulator.
 - 2. Square wave generation using IC 555 timer in IC base.
 - 3. Sine wave generation using IC 741 OP-AMP in IC base.
 - 4. RC coupled amplifier with transistor BC107.

ESL 130	ELECTRICAL & ELECTRONICS WORKSHOP	CATEGORY	L	Т	Р	CREDIT	YEAR OF INTRODUCTION
		ESC	0	0	2	1	2019

Preamble: Electrical Workshop is intended to impart skills to plan and carry out simple electrical wiring. It is essential for the practicing engineers to identify the basic practices and safety measures in electrical wiring.

Prerequisite: NIL

Course Outcomes: After the completion of the course the student will be able to

CO 1	Demonstrate safety measures against electric shocks.					
CO 2	Identify the tools used for electrical wiring, electrical accessories, wires, cables, batteries					
	and standard symbols					
CO 3	Develop the connection diagram, identify the suitable accessories and materials necessary					
	for wiring simple lighting circuits for domestic buildings					
CO 4	Identify and test various electronic components					
CO 5	Draw circuit schematics with EDA tools					
CO 6	Assemble and test electronic circuits on boards					
CO 7	Work in a team with good interpersonal skills					

Mapping of course outcomes with program outcomes

								_				
	PO 1	PO 2	PO 3	PO 4	PO 5	PO 6	PO 7	PO 8	PO 9	PO	PO	PO
										10	11	12
CO 1	_	-				3	-	\ -	1	-	-	1
CO 2	2		-	-				-	-	1	-	-
CO 3	2	-	-	1		1		1	2	2	-	2
CO 4	3	-	-	-	-		-		-	-	-	2
CO 5	3	-		- 1	2	-	-	-		-	-	2
CO 6	3	-	-		2	31111		-	-	-	-	1
CO 7	-	-	-	-		1-1		-	3	2	-	2

Total Marks	CIE	ESE	ESE Duration(Internal)
100	100	-	1 hour

Continuous Internal Evaluation Pattern:

Attendance : 20 marks
Class work/ Assessment/Viva-voce : 50 marks
End semester examination (Internally by college) : 30 marks

End Semester Examination Pattern: Written Objective Examination of one hour

Syllabus

PART 1

ELECTRICAL

List of Exercises / Experiments

- a) Demonstrate the precautionary steps adopted in case of Electrical shocks.
 b)Identify different types of cables, wires, switches, fuses, fuse carriers, MCB, ELCB and MCCB with ratings.
- 2. Wiring of simple light circuit for controlling light/ fan point (PVC conduit wiring)
- 3. Wiring of light/fan circuit using Two way switches . (Staircase wiring)
- **4.** Wiring of Fluorescent lamps and light sockets (6A) with a power circuit for controlling power device. (16A socket)
- **5.** Wiring of power distribution arrangement using single phase MCB distribution board with ELCB, main switch and Energy meter.
- a)Identify different types of batteries with their specifications.b)Demonstrate the Pipe and Plate Earthing Schemes using Charts/Site Visit.

PART II

ELECTRONICS

List of Exercises / Experiments (Minimum of 7 mandatory)

1. Familiarization/Identification of electronic components with specification (Functionality, type, size, colour coding, package, symbol, cost etc. [Active, Passive, Electrical, Electronic, Electro-mechanical, Wires, Cables, Connectors, Fuses, Switches, Relays, Crystals, Displays, Fasteners, Heat sink etc.)

- **2.** Drawing of electronic circuit diagrams using BIS/IEEE symbols and introduction to EDA tools (such as Dia or XCircuit), Interpret data sheets of discrete components and IC's, Estimation and costing.
- **3.** Familiarization/Application of testing instruments and commonly used tools. [Multimeter, Function generator, Power supply, DSO etc.] [Soldering iron, Desoldering pump, Pliers, Cutters, Wire strippers, Screw drivers, Tweezers, Crimping tool, Hot air soldering and desoldering station etc.]
- **4.** Testing of electronic components [Resistor, Capacitor, Diode, Transistor and JFET using multimeter.]
- 5. Inter-connection methods and soldering practice. [Bread board, Wrapping, Crimping, Soldering types selection of materials and safety precautions, soldering practice in connectors and general purpose PCB, Crimping.]
- **6.** Printed circuit boards (PCB) [Types, Single sided, Double sided, PTH, Processing methods, Design and fabrication of a single sided PCB for a simple circuit with manual etching (Ferric chloride) and drilling.]
- 7. Assembling of electronic circuits using SMT (Surface Mount Technology) stations.
- **8.** Assembling of electronic circuit/system on general purpose PCB, test and show the functioning (**Any Two circuits**).
 - Fixed voltage power supply with transformer, rectifier diode, capacitor filter, zener/IC regulator.
 - 2. Square wave generation using IC 555 timer in IC base.
 - 3. Sine wave generation using IC 741 OP-AMP in IC base.
 - **4.** RC coupled amplifier with transistor BC107.